

For Canadian pricing, please visit Trendealer to see the current conversion rate being used or contact your local Trendway Representative.



#### Pack

The Pack filing and storage collection offers an exceptional range of sizes, configurations and functions to make your work life better. The Pack collection is SCS Certified - Indoor Advantage GOLD for indoor air quality.

Trendway product catalogs are available in the following design software: CAP, Data One, Giza, Midnight-Oil, and Project Matrix. The Pack price list is also available in .pdf (Acrobat Reader) format on dealer.trendway.com. For Architects and Designers, a free FSL (Furniture Symbol Library) is available on www. trendway.com.

Product dimensions are given throughout the product catalog and are followed by parenthesis which have the metric equivalent in millimeters.

#### **Ordering Information**

The most efficient way to enter an order is through Trendway On-Line Order Entry on dealer.trendway.com, which also accepts .sif files from the design software listed above. Faxed orders are available as well but may extend leadtimes.

For ease in specifying, Trendway's catalog numbering system uses meaningful characters to convey description, surface type, and size. For example. PSLAT436 represents a Pack Four-High Lateral File that has 4 drawers and is 36" (914)-wide.

Order specification examples are shown throughout the price book at the bottom of each page. Be sure to follow the order sequence carefully to ensure complete and accurate order specification.

After placing an order, Trendway will send an order acknowledgement that follows the sequence of information outlined below. Trendway encourages you to follow the same steps so that checking your order against the acknowledgement will be as easy as possible.

and checking an order acknowledgement.

Catalog

#### Placing an Order

To make placing an order simple, Trendway On-Line Order Entry automatically prompts the product and option decisions that are required. For accurate order processing on faxed orders, please type or use legible handwriting, and be sure to include the following information:

- 1. A complete "sold to" address with correct Zip code.
- 2. A complete "ship to" address with correct Zip code.
- 3. A purchase order number. (The order is issued to Trendway Corporation, Holland, Michigan.)
- 4. A signature or name of person authorizing the purchase order.
- 5. A contact name and phone number at your company.
- 6. An actual calendar date for the requested delivery date (not ASAP).
- 7. Line items that are complete, which means all catalog numbers and descriptions, options listed for each product selected, fabric/finish pattern and color descriptions, and all corresponding letter or number codes. Be sure to make a pick for all available options. Also, combine identical items and specify total quantity unless using special marking or tagging.

(Refer to your price list for ordering options.)

- 8. Special products referenced by their control numbers as well as their descriptions.
- 9. Line items that include price per unit, as well as extended totals.
- 10. A total dollar amount for the purchase order.
- 11. Any special shipping requirements clearly noted; i.e., "call before delivery."

By placing your orders correctly and completely the first time around, your order will be processed and scheduled without delay (subject to credit approval).

The table below shows a sample of the price book format's sequence of information which will assist when placing an order

#### Lead-Times

The majority of Pack products are shipped within Trendway's standard lead time. Extended lead-time items in the catalog are designated by shading.

Note: Shipping lead-times are subject to product availability due to order size. For exact lead-times on your order contact Trendway Customer Care.

#### **Product Questions, Quotes & Order Placement On-Line**

dealer.trendway.com Hours: 24 Hours, 7 Days a Week

#### **Customer Care Representative**

Hours: Monday-Friday 7:30 am to 5:30 pm EST Phone: 1-800-893-8115 Fax: 1-800-893-8121 e-mail: customercare@trendway.com

**Trendway Custom Solutions** Phone: 1-800-893-8117

For more information on Order Placement, Confirmation, and Lead-Times, see the Pricing, **Procedures & Policies section in** the back of the price book.

Overview & Order Information

Statement of Line

Surface Materials

Filing & Storage

Pull

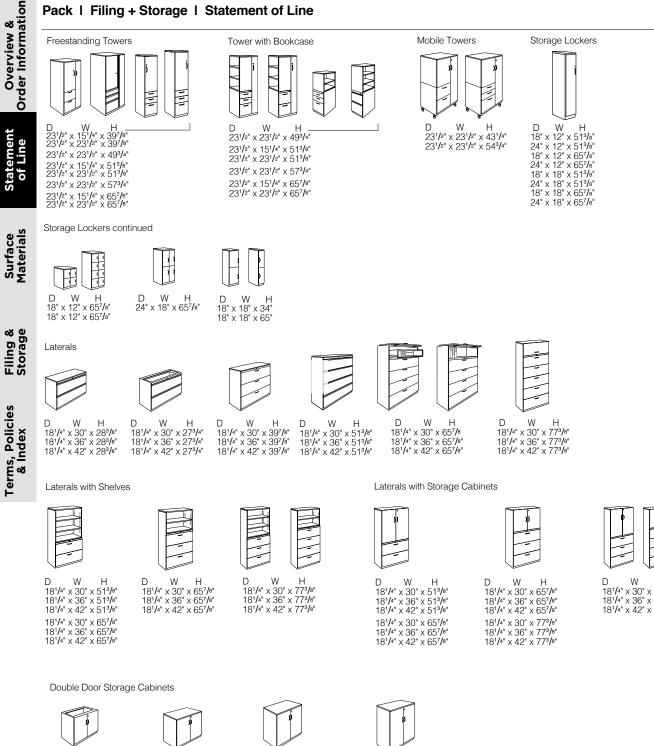
Trim

Sample

Sequence Information

### Trendway.

#### Pack | Filing + Storage | Statement of Line





D W 18<sup>1</sup>/4" × 30" × 28<sup>3</sup>/8' 18<sup>1</sup>/4" × 36" × 28<sup>3</sup>/8' 181/4" x 42" x 283/81

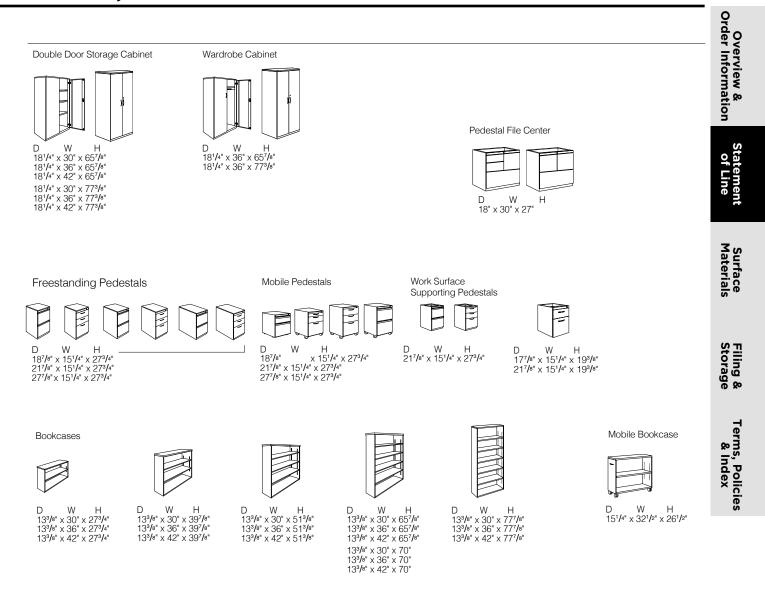


W 18<sup>1</sup>/4" x 30" x 39<sup>7</sup>/8" 18<sup>1</sup>/4" x 36" x 39<sup>7</sup>/8" 18<sup>1</sup>/4" x 42" x 39<sup>7</sup>/8"



T i	Τø

Н 18<sup>1</sup>/4" × 30" × 77<sup>3</sup>/8" 18<sup>1</sup>/4" × 36" × 77<sup>3</sup>/8" 18<sup>1</sup>/4" × 42" × 77<sup>3</sup>/8"



#### Surface Material Program

The Trendway Surface Material Program includes a broad selection of coordinated fabrics, laminate and trim finish options. Additionally, Trendway offers a Customers Own Material (COM) program to allow customers to further personalize their work stations.

The following sections describe the Trendway Surface Materials vocabulary.

#### **Standard Program**

Trendway's Standard Program of timeless and popular fabrics, finishes, vinyls and laminates, is recommended for corporate standards programs. These fabrics are carded and swatched by Trendway. Materials in the Trendway Standard Program offering are readily available for orders to ship within 2-4 weeks. Refer to individual panels for fire rating classifications.

#### **Scheduled Program**

Trendway's Schedule Program is made up of additional colors of standard patterns, as well as an evolving collection of fabrics from our textile partners designed to solve all your needs. Influenced and kept up to date by emerging trends, the typical life span in this program is one to three years and is not considered part of the standard program. To see the Scheduled fabrics go the the surface material page on our website at www.Trendway.com and filter for "Scheduled" under "Lead-Times". Scheduled fabrics may have different lead time than standard fabrics. Please call Trendway customer care for estimated ship dates.

Both Standard and Scheduled Materials in this program comply with the industry standards for quality and performance.

They all pass California Technical Bulletin 117-2013 and are listed as part of the UL recognized component program.

#### **Terratex**<sup>®</sup>

Terratex is a Duvaltex brand designating fabrics that are made from 100% recycled or compostable material using increasingly sustainable manufacturing practices to produce a high-quality product that is recyclable at the end of its useful life. For more information, go to www.terratex.com.

#### СОМ

Customers Own Material program allows customers to select and specify their own fabric or laminate on Trendway product. For detailed information see item #11 (COM) in the Pricing, Procedures and Policies section in the back of the price list or on Trendealer.com.

#### Pre-Approved COM

Select from popular COM fabrics pre-approved by Trendway. Customers = 100% Recycled Content are able to search the COM library on dealer.trendway.com for fabrics and specific applications that have passed manufacturability testing on Trendway product.

#### HOW TO ORDER SAMPLES

#### Standard Program Binder Cards

Seating and panel binder cards are available through Trendway fulfillment. dealer.trendway.com

#### Standard Program Samples

Samples of fabrics and finishes are available through Trendway fulfillment. dealer.trendway.com

#### Scheduled Samples Samples must be ordered directly through the supplier. Contact

information is listed below and also on our website www.trendway.com/ surfacematerials.Click on the link next to the swatch samples.

#### Camira

www.camirafabrics.com 1-616-288-0655

#### Culp Contract

www.culpcontract.com 336-888-6274

#### **Guilford Of Maine®**

www.guilfordofmaine.com 1-800-544-0200

#### Mayer Fabrics

www.mayerfabrics.com 1-800-428-4415

#### **Momentum® Textiles**

www.memosamples.com 1-800-366-6839

#### Nevamar

www.nevamar.com 1-800-638-4380

#### Pionite

www.pionite.com 1-800-746-6483

#### **Ultrafabrics®**

www.ultrafabricsinc.com 914-460-1730

#### Wilsonart<sup>®</sup>

www.wilsonart.com 1-800-433-3222

#### Surface Material Legend



**1** = Bleach Cleanable.Refer to specific cleaning instructions for each fabric on www.Trendway.com.

Filing & Storage

Terms, Policies & Index

		Choices Panels &		Tackbo	oards			
Pattern	Capture Tiles	All Systems Components	Fabric Screens	> 60"	< 60"	TrendWall	Volo	Cushion Tops
Amaze	¥	ŧ	ŧ	R	Ŧ	ŧ	ŧ	•
Anchorage	Ŧ	ŧ	ŧ	R	₽	•	ŧ	•
Aurora	₽	ŧ	ŧ	R	₽	₽	ŧ	•
Chase	₽	ŧ	ŧ	R	ŧ	÷	ŧ	•
Framework	¢Ĵ>	¢Ĵ>	d d	¢.	¢ĵ>	•	¢.	•
Glint	Ŧ	ŧ	ŧ	R	₽	¥	ŧ	•
Intermix	₽	ŧ	•	R	₽	₽	ŧ	•
Intuition*	₽	•	•	R	Ŧ	•	ŧ	ŧ
Merge	dî.	¢	¢	¢	) A	¢Ĵ¢	÷.	d the second sec
Mingle	₽	ŧ	ŧ	R	₽	•	•	•
Netiquette	₽	•	•	R	₽	₽	ŧ	•
Pact	₽	ŧ	ŧ	R	ŧ	Ŧ	ŧ	•
Pursuit	₽	ŧ	ŧ	R	₽	Ŧ	ŧ	•
Tabby Weave	¢	¢	¢	¢	d)>	¢.	÷.	•

• Not Available

↔ Non Directional - Pattern will be applied for best yield

Down Roll - The height dimension of the tile or component is parallel to the warp of the fabric

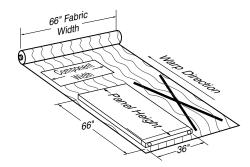
R Railroaded - The height dimension of the tile or component is perpendicular to the warp of the fabric

- \* Multi-use fabric (seating and panel) available on Capture, Fabric Screens, and Volo
- \*\* Not available on Choices Panels, but approved on Choice's Tackboards and Flipper Doors

#### Down-Roll (♥)

Down-roll means the height dimension of the tile or component is parallel to the warp of the fabric (Fig. A).

#### Fig. A



COM fabrics may be applied either Down-roll (Fig. A)

or Railroad (Fig. B). When choosing Railroad on COM fabrics please note that 84" (2134)-high Choices and TrendWall Panels cannot be Railroad due to panel

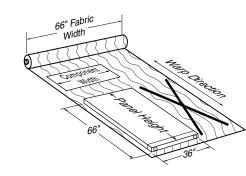
fabric being 66" (1676)-wide (Fig. C).

#### Railroad

Fig. B

Railroad means the height dimension of the tile or component is perpendicular to the warp of the fabric (Fig. B).

66" Fabric Width



Statement of Line

Overview & Order Information

**COM Fabrics** 

Fig. C

Standard Systems Finishes

	,
System	s Paints and Trim
K	Charcoal
DW	Designer White
G	Gray
L	Light Gray
Y	Sand
J	Stucco
TK	Textured Charcoal
TDW	Textured Designer White
TG	Textured Gray
TL	Textured Light Gray
ΤY	Textured Sand
ΤJ	Textured Stucco

### Glazed Panels

Trendway standard paints include smooth and textured styles in our six trim colors.

Plexi	glass
01	Clear

E3A \*Frosted

#### \*Tempered Glass

- 03 Clear
- 05 Frosted

#### Ecoresin

The color options are semi-transparent with (or without) patterns.

#### \*3form

E02 Solo Aqua Supermatte Ecoresin

E01 Solo Supermatte Ecoresin

E03 Spider Ecoresin

\*Note: These options are offered at an upcharge. Please refer to a specific item in your price list to determine the amount of upcharge.

#### Premium Systems Finishes

**Premium finishes are offered at a modest upcharge.** Please refer to a specific item in your price list to determine the amount of upcharge. Textured colors display a matte texture with metallic highlights. They coordinate with standard Trendway trim colors (indicated by the second letter in the code).

#### **Smooth Metallic Paint**

PA Platinum

Standar	d Vinyl Edgeband				
Solid		Patterned		Woodgra	ain
К	Charcoal	E8	Casual Linen	W8	Beigewood
E1	Designer White	E9	Classic Linen	WE	Brazilwood
E6	Graphite	EB	Crisp Linen	W7	Empire Mahogany
L	Light Gray	EG	Earthen Twill	ER	Espresso Pearwood
Y	Sand	EH	Graphite Twill	WY	Finnish Oak
E7	Shadow	EE	Sarum Twill	W5	Fusion Maple
J	Stucco			E5	Phantom Charcoal
				E4	Phantom Ecru
				E3	Phantom Pearl
				WZ	Walnut
				W6	Wild Cherry

Terms, Policies & Index

#### High Pressure Laminates – for Work Surfaces and Laminate Tiles

Standar	d Program						
Grade 1						Grade 2	2
Solid		Pattern		Woodgrain		Woodg	rain
583	Charcoal	J6B	Casual Linen	JOG	Beigewood	J9C	Phantom Charcoal
JOC	Designer White	J6A	Classic Linen	JOD	Brazilwood	J9B	Phantom Ecru
J9D	Graphite	J69	Crisp Linen	J2A	Empire Mahogany	J9A	Phantom Pearl
573	Light Gray	J9H	Earthen Twill	J9X	Expresso Pearwood		
J20	Sand	JM4	Evening Tigris	J98	Finnish Oak		
J04	Shadow	JƏJ	Graphite Twill	J25	Fusion Maple		
J11	Stucco	JN2	Grey Tigris	J99	Walnut		
		J09	White Tigris	J1R	Wild Cherry		
		J9G	Sarum Twill		-		

#### Thermofused Laminates – for Storage and Laminate Tiles

Standa	rd Program			
Solid	Grade 1	Woodgr	ain	Grade 1
XZ4	Black	XZ8	Beigew	ood
XZH	Designer White	XZE	Brazilwo	bod
	Ū	XZ3	Empire	Mahogany
		XY6	Espress	so Pearwood
		XYZ	Finnish	Oak
		XZ2	FusionN	laple
		XZZ	Walnut	
		XZ1	Wild Ch	ierry
		Woodgr	ain	Grade 2
		XY2	Phanton	n Charcoal
		XY1	Phanton	n Ecru
		XY0	Phanton	n Pearl

Filing & Storage

Statement of Line

### CROSS REFERENCE

High Pressure Laminate (HPL), Thermofused Laminate (TFL), Edgebanding, Wood Veneer, Panel Vinyl

Solid Color Name	HPL Capture, Choices, Pack, Worksurfaces	TFL Capture, Intrinsic, Trig	Edgeband	Finish Code	Panel Vinyl <sup>Choices,</sup> TrendWall, Volo
Black		XZ4			
Charcoal**	583		К	К	V39
Designer White**	JOC	XZH	E1	DW	V52
Graphite	J9D		E6		
Gray**				G	V38
Light Gray**	573		L	L	V51
Platinum**				PA	V53
Sand**	J20		Y	Y	V48
Shadow	J04		E7		
Stucco**	J11		J	J	V49

Pattern Color Name	HPL Capture, Choices, Pack, Worksurfaces	Edgeband
Casual Linen	J6B	E8
Classic Linen	J6A	E9
Crisp Linen	J69	EB
Earthen Twill	J9H	EG
Graphite Twill	191	EH
Sarum Twill	J9G	EE

Woodgrain	HPL Capture, Choices,	TFL Capture, Intrinsic,	Edgeband	Wood Veneer Choices, Volo	Panel Vinyl TrendWall
Pattern Name	Pack, Worksurfaces	Trig			
American Natural					AS2
Beigewood	JOG	XZ8	W8	M4	
Brazilwood	JOD	XZE	WE	M5	
Empire Mahogany		XZ3	W7	M8	
Espresso Pearwood	J9X	XY6	ER		
Finnish Oak	J98	XZY	WY		
Fusion Maple	J25	XZ2	W5	M2	
Phantom Charcoal	J9C	XY2			
Phantom Ecru	J9B	XY1	E4		
Phantom Pearl	J9A	XYO	E3		
Russian Maple					AS3
Sorrel Pear					AS4
Walnut	J99	XZZ	WZ		
Wild Cherry	J1R	XZ1	W6	M9	

\*\* Trendway standard trim paint color

To see all Trendway finish options, go to Trendway.com

Filing & Storage

Terms, Policies & Index This form can be used as a worksheet or an order form to determine what key alike Pack Core/Key Sets are needed for key-alike Pack filing and storage, Pack locks on Choices flipper units and for additional Pack Lock Keys, Core Keys and Master Keys\*. It is also used to specify special tagging instructions to designate installation locations, which is offered free of charge.

The information on this form can either be entered in Trendway's design software, or through Trendway On-line Order Entry on Trendealer.com using the catalog numbers listed below or it can be used as an order form and faxed toTrendway Customer Care.

#### Pack Core/Key Set

The Pack Core/Key Set is needed when the Key Alike Option 'T' is selected, or if a lock needs to be changed out in an existing unit. The Core/Key Set provides the ability to pick the key number for a single storage piece, each individual office or group of offices. Pack Core/Key Sets includes a lock core and 2 lock keys. Additional lock keys are available.

#### Pack Core Installation/Removal Key

Pack Core Installation/Removal Key is needed to install Core/Key Sets and to remove or replace existing Pack lock cores.

#### \*Pack Master Key

Pack Master Key is used to open any Pack style lock. Master keys are sent out separately from the product order. Request for Master keys must be made on the end users letterhead and faxed to Trendway Customer Care at 1-800-893-8212. Orders are shipped within 24-hours of receipt.

	cy St. Holland M ) 893-8115 Fax	II 49424 (: (800) 893-8121			Pack Keying Order Form
					endway Order Number
		- PLCAK (P	ack Lock	Cores are	Silver in color) Key—Alike Special Tagging Instructions
Qty.	List Price \$14	Key Number S101-S200	Floor	Office	Key—Alike Special Tagging Instructions
2	\$28	0	3	5	John's Office
6	\$84	0	2		Offices 201, 252
	-				•
_					
م ما 14 م م	Dealelas				
Qty.	List	k Key(s) – P Key Number	LV2		Key—Alike Special Tagging Instructions
ωιγ.	Price \$8	S101-S200	Floor	Office	
1	\$8	S101			
		I			
Addition	al Pack Co	re Installatio	n/Rem	oval K	ey(s) - CRK
Qty.	List				
2	Price \$4				
3	\$12	1			

Requests for Master keys must be made on the end-user's letterhead and faxed to Trendway Oustomer Care at 1-800-893-8121. Orders are shipped within 24 hours of receipt.

Overview & Order Information Trendway Corporation 13467 Quincy St. Holland MI 49424 Phone: (800) 893-8115 Fax: (800) 893-8121 www.trendway.com

### Pack Keying Order Form

Statement Overview & of Line Order Information

Customer P.O. Number \_\_\_\_\_\_ Trendway Order Number \_\_\_\_\_

Ship To address if different from P.O.

#### Pack Core/Key Set – PLCAK (Pack Lock Cores are Silver in color)

0.	List	Key Number			Key—Alike Special Tagging Instructions
Qty.	Price \$14	S101-S200	Floor	Office	

#### Additional Pack Lock Kev(s) – PLKS

Qty.	List	Key Number			Key—Alike Special Tagging Instructions
	Price \$8	S101-S200	Floor	Office	

#### Additional Pack Core Installation/Removal Key(s) - CRK

Qty.	List	
	Price \$4	

#### Pack Master Key(s)

Pack Master Keys are used to open any Pack style lock. Master keys are sent separately from the product order. Requests for Master keys must be made on the end-user's letterhead and faxed to Trendway Oustomer Care at 1-800-893-8121. Orders are shipped within 24 hours of receipt.

#### Pack Core/Key Set

The Pack Core/Key Set must be ordered when the Key-Alike lock option is cho-sen to replace the "disposable" core that ships with Pack filing units in order for these units to lock. This set can also be ordered to replace an existing Pack Core/Key Set. The set includes a Pack lock core and 2 lock keys.

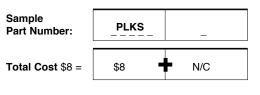
#### Pack Core Installation/Removal Key

The Pack Core Installation/Removal Key is needed to install or remove Pack Cores in Pack filing units or in Pack Locks for Choices Flipper Units (PKCHFLA and PKCTAFLA).

#### Pack Keys

Replacement Pack keys are available for order.

and the second s	Pack Core/ Key Sets			
S S S	Li Pri	st ce	Catalog Number	Key Number
	\$1	5	PLCAK	S101-S200
	Pack Core Installation/Removal Key			
	Li	st ce	Catalog Number	
	\$		CRK	
	Pack Lock Keys			
	Li	st ce	Catalog Number	Key Number
300	\$		PLKS	S101-S200
	Build your compl			
	Part Number here	:		_



### Trendway.

#### **Finishes**

All Pack filing and storage units, including door and drawer fronts, are painted metal and are available in a variety of finishes.

#### **Pull Style Options**

Pack filing units have two pull style options, a bevel pull and an applied pull. The applied pull has three 128mm center pull hardware options to choose from: Classic, Streamline and Designer. These are all plated nickel finish.

### **Bevel**



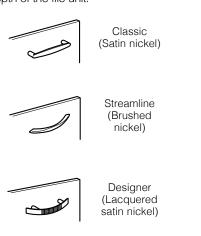
Statement of Line

Overview & Order Information

#### Applied

d

Note: Applied Pulls (Classic, Streamline, Designer and Mod2) add up to 11/8" (29) to the depth of the file unit.



Mod2 (Satin nickel)



#### Casters

Black standard casters are included, two (2) locking and two (2) non-locking on each unit.

#### Specifications

All dimensions are nominal unless otherwise noted.

#### **Keyed Alike**

Pack filing and storage units have two lock options to choose from. Units can be randomly keyed (option "R") or they can be key-alike (option "T") for no additional upcharge. When the randomly keyed option "R" is chosen the Pack filing and storage unit will ship with a randomly numbered core/key.

When the key-alike lock option "T" is chosen the Pack filing unit will ship with a "disposable" core in place of the core/key and the specified Pack Core/ Key set(s) will be packaged separately for field installation. The "disposable" core must be field replaced with a Pack Core/Key set in order for the Pack filing unit to lock. The Core/Key set (PLCAK) must be ordered separately.

#### Load Capacities

All Pack filing units meet or exceed the applicable load requirements. For a complete listing of load capacities, contact Trendway Customer Care or visit trendealer.com

#### **Pedestal Drawers:**

3" (76) Pedestal Drawer — 10 lbs. (4.5kg) 6" (152) Pedestal Drawer — 20 lbs. (9kg) 12" (305) Pedestal Drawer — 40 lbs. (18kg)

#### Lateral File and File Center Lateral Drawers:

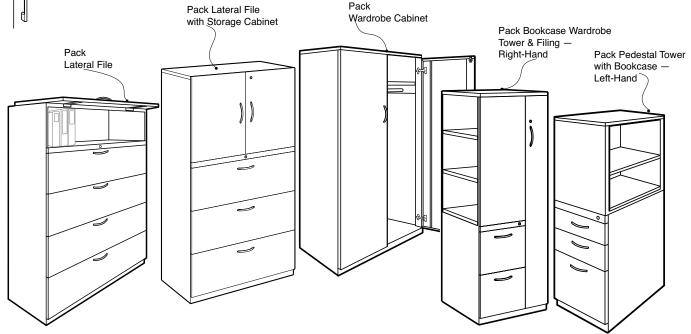
2 lbs. (.9kg) per linear inch of usable space

#### **Bookcases:**

30" (762) shelf — 70 lbs. (32kg) 36" (914) shelf — 85 lbs. (39kg) 42" (1067) shelf — 100 lbs. (45kg)

#### Lockers:

12" wide — 35 lbs. (16kg) 18" wide — 55 lbs. (25kg)



Surface Materials

Filing & Storage

Terms, Policies & Index

#### Double-Door and Wardrobe:

30" (762) shelf — 90 lbs. (41kg) 36" (914) shelf — 105 lbs. (48kg) 42" (1067) shelf — 125 lbs. (57kg) Wardrobe Bar

#### Storage Tower:

3 lbs. (1.4kg) per linear inch

### Maximum Load Capacity For Any Steel Storage Unit

The maximum load capacity for any storage unit is calculated by multiplying the above stated lbs. for each shelf or drawer that is included with the unit and adding them together (includes the top of the unit and the inside bottom).

Eg: Maximum load capacity for a PSBC336 = unit bottom + 2 shelves + unit top at 3 lbs. per linear inch = 36" (914) linear in. per shelf x 4 = 432 lbs. maximum load

## Note: The addition of more shelves does not increase the maximum amount a unit can be loaded.

#### **Proper Usage**

#### **Pedestals and File Centers**

Any pedestal or file cener that is attached to the underside of a work surface must have glides adjusted to support the weight of the pedestal or file center.

#### Lateral Files

CAUTION: Any freestanding lateral file, if improperly used or loaded, can tip. Since files may contain significant weight, this tipping can result in serious damage and/or personal injury. For proper and safe performance, read and follow instructions provided with each file.

Do not attempt to open more than one lateral file drawer at a time. Do not use drawers as steps. Failure to follow these instructions may cause tipping of cabinet, resulting in personal injury.

Use counterbalance weights when-ever lateral files or pedestals are not anchored or ganged back-to-back. Side-by-side ganging does not improve stability.

To avoid tipping, always load bottom drawers before loading top drawer.

#### **Glide Adjustment Ranges**

Pack Pedestal and Pedestal Tower $1 \frac{5}{6}$ " (41)Pack Lateral $1 \frac{1}{4}$ " (32)Pack Storage Tower $7\frac{7}{6}$ " (22)Pack Bookcases $5\frac{1}{6}$ " (16)Pack File Centers $1 \frac{1}{4}$ " (32)Pack Double-Door and Wardrobe $7\frac{7}{6}$ " (22)Pack Lockers $7\frac{7}{6}$ " (22)

#### **Ordering Information**

For ease in specifying, Trendway's catalog numbering system uses meaningful characters to convey description, surface type, and size. For example, PSLAT530 represents a **P**ack **St**orage **LAT**eral **5**-High by **30**" (762) -wide.

Trendway has further simplified the order process by having all the options available for a product listed in the price chart. By following the Sample Part Number Example at the bottom of each page, you create a Part Number for each product. This Part Number will match your acknowledgement and packing slip.

When ordering filing and storage units, list the following:

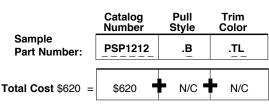
- 1. Quantity (combine same products)
- 2. Complete Part Number (see Sample Part Number at the bottom of each page for correct number sequence).
- For ease of reading, place a period between each option number (PSP1212.B.TL).

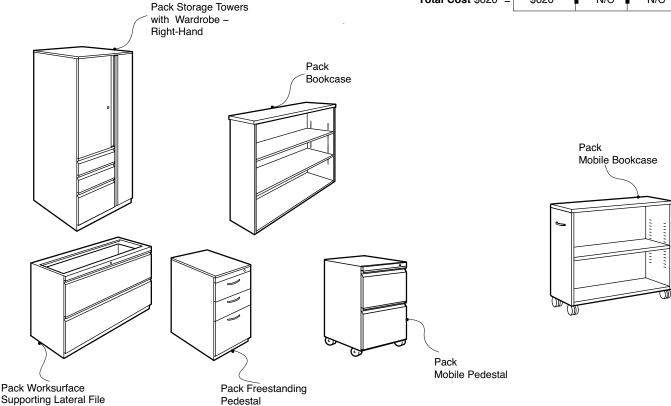
Overview & Order Information

Statement of Line

Surface Materials

Filing & Storage





Supporting Lateral File
November 2021

### Inside Locker Dimensions

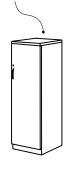
Locker Type	Description	Inner Depth (in.)	Inner Width (in.)	Inner Heigh (in.)
Single Locker - 12" Wide	Above shelf in 18" x 51 <sup>3</sup> / <sub>8</sub> " locker	17.41	9.83	12
	Below coat rod in 18" x 51 <sup>3</sup> / <sub>8</sub> " locker	17.41	9.83	31.74
	Above shelf in 24" x 51 <sup>3</sup> / <sub>8</sub> " locker	22.66	9.83	12
	Below coat rod in 24" x 51 <sup>3</sup> / <sub>8</sub> " locker	22.66	9.83	31.74
	Above shelf in 18" x 65 <sup>7</sup> / <sub>8</sub> " locker	17.41	9.83	12
	Below coat rod in 18" x 65 <sup>7</sup> / <sub>8</sub> " locker	17.41	9.83	46.24
	Above shelf in 24" x 65 <sup>7</sup> / <sub>8</sub> " locker	22.66	9.83	12
	Below coat rod in 24" x 65 <sup>7</sup> / <sub>8</sub> " locker	22.66	9.83	46.24
Single Locker - 18" Wide	Above shelf in 18" x 51 <sup>3</sup> / <sub>8</sub> " locker	17.41	15.83	12
	Below coat rod in 18" x 51 <sup>3</sup> / <sub>8</sub> " locker	17.41	15.83	31.74
	Above shelf in 24" x 51 <sup>3</sup> / <sub>8</sub> " locker	22.66	15.83	12
	Below coat rod in 24" x 51 <sup>3</sup> / <sub>8</sub> " locker	22.66	15.83	31.74
	Above shelf in 18" x 65 <sup>7</sup> / <sub>8</sub> " locker	17.41	15.83	12
	Below coat rod in 18" x 65 <sup>7</sup> / <sub>8</sub> " locker	17.41	15.83	46.24
	Above shelf in 24" x 65 <sup>7</sup> / <sub>8</sub> " locker	22.66	15.83	12
	Below coat rod in 24" x 65 <sup>7</sup> / <sub>8</sub> " locker	22.66	15.83	46.24
Double Locker - 12" Wide	Top Locker	22.66	9.83	29.64
	Bottom Locker	22.66	9.83	30.72
Double Locker - 18" Wide	Top Locker	22.66	15.83	29.64
	Bottom Locker	22.66	15.83	30.72
Quad Locker	Top Locker	17.41	9.83	29.64
	Bottom Locker	17.41	9.83	30.72
Cubby Locker	Inside Cubby Dimension	17.41	9.83	13.985

Statement Overview & of Line Order Information

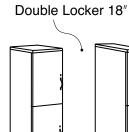
Surface Materials

Filing & Storage

#### Single Locker 12"



Right Hand Shown



Left Hand

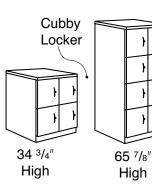
Shown

Right Hand Shown

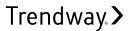


Left Hand

Shown



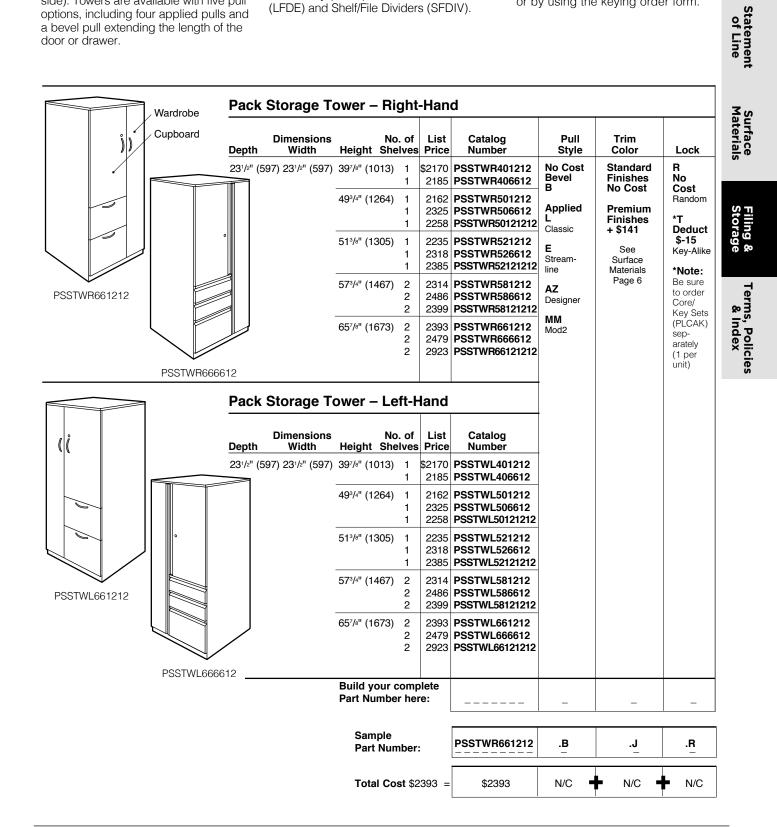
Left Hand Shown



#### Pack Storage Tower

The Pack Storage Tower provides coat, drawer, and cupboard storage in a single freestanding cabinet. The Tower is constructed of painted metal, has 7/8" adjustable leveling glides, and is available in a Right-Hand version (wardrobe on the right side) or a Left-Hand version (wardrobe on the left side). Towers are available with five pull options, including four applied pulls and a bevel pull extending the length of the door or drawer. The cupboard unit includes adjustable painted metal shelves. Pedestal drawers have painted metal drawer fronts and full extension ballbearing slides. The drawers and doors have one common lock. The wardrobe includes one coat rod.

Available accessories include Pack Pedestal Divider/Conversion Kit(PCD), Pack Pencil Tray (HPPT), Lateral File Dividers (LFDE) and Shelf/File Dividers (SFDIV). When the key-alike lock option "T" is chosen a "disposable" core is assembled in the filing unit to temporarily secure the drawers and doors for transit. The "disposable" cores must be field replaced with Pack Core/Key Sets in order for the Pack filing unit to lock. Core/Key Sets (PLCAK) must be ordered separately or by using the keying order form.



#### Pack Mobile Wardrobe Tower

The Pack Mobile Wardrobe Tower provides coat, drawer, and cupboard storage in a single mobile cabinet. The Tower is constructed of painted metal, has four casters, and is available in a Right-Hand version (wardrobe on the right side) or a Left-Hand version (wardrobe on the left side). Black standard casters included, two (2) locking and two (2) non-locking. Towers are available with five pull options, including four applied pulls and a bevel pull extending the length of the door or drawer. The cupboard unit includes adjustable painted metal shelves. Pedestal drawers have painted metal drawer fronts and full extension ball-bearing slides. The drawers and doors have one common lock.

Available accessories include Pack Pedestal Divider/Conversion Kit(PCD), Pack Pencil Tray (HPPT), Lateral File Dividers (LFDE) and Shelf/File Dividers (SFDIV). When the key-alike lock option "T" is chosen a "disposable" core is assembled in the filing unit to temporarily secure the drawers and doors for transit. The "disposable" cores must be field replaced with Pack Core/Key Sets in order for the Pack filing unit to lock. Core/Key Sets (PLCAK) must be ordered separately or by using the keying order form.

	Depth	Dimensions Width		No. of Shelves	List Price	Catalog Number	Pull Style	Casters	Trim Color	Lock
1212	23'/2" (597		43'/4" (11 54 <sup>3</sup> /4" (13 54 <sup>3</sup> /4" (13	391) 1	\$2632 2666 2734	PSMSTWR441212 PSMSTWR561212 PSMSTWR566612	No Cost Bevel B Applied L Classic E Stream- line AZ Designer MM Mod2	Cost BL Black Premiun Finishes + \$141 See Surface	See Surface Materials	R No Cost Random *T Deduct \$-15 Key-Alike *Note: Be sure to order Core/ Key Sets (PLCAK) sep- arately (1 per unit)
PS	MSTWR566	612								
2	Pack N	/lobile W	ardro	be Tow	ver – I	_eft-Hand				
	Depth	Dimensions Width	Height	No. of Shelves	List Price	Catalog Number				
	231/2" (597	7) 231/2" (597)	43 <sup>1</sup> /4" (1 54 <sup>3</sup> /4" (1 54 <sup>3</sup> /4" (1	391) 1	\$2632 2666 2734	PSMSTWL441212 PSMSTWL561212 PSMSTWL566612				
		) —	Build	your con	nplete					

Surface Materials

Filing & Storage

Terms, Policies & Index

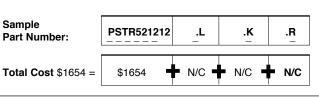
#### PACK SINGLE TOWERS

The Pack Single Tower includes a cupboard and pedestal drawers. The tower is constructed of painted metal and has 7/8" adjustable leveling glides. It is available in right- and left-hand (hinge on right) (hinge on left) versions. Pedestal drawers have full-extension ball-bearing slides. The tower is available with five pull options, including four applied pulls and a bevel pull extending the length of the door or drawers. Drawers and doors have one common lock. Cupboard shelves adjust in 1-1/2" increments.

Available accessories include Lateral File Dividers (LFDE), Shelf/File Dividers (SFDIV) and Label Holders (ZLHA).

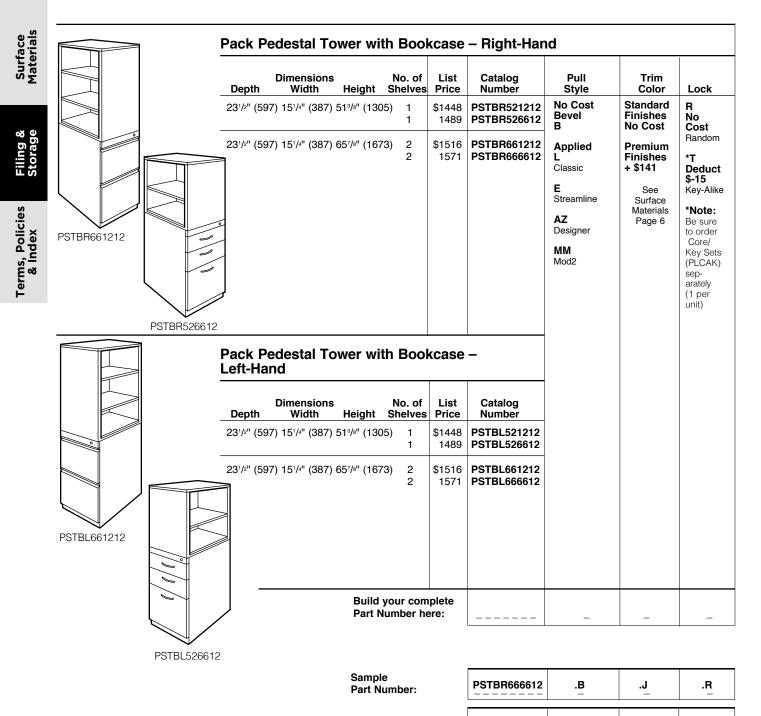
When the key-alike lock option "T" is chosen a "disposable" core is assembled in the filing unit to temporarily secure the drawers and doors for transit. The "disposable" cores must be field replaced with Pack Core/Key Sets in order for the Pack filing unit to lock. Core/Key Sets (PLCAK) must be ordered separately or by using the keying order form.

)			Dimensions		No. of	List	Catalog	Pull	Trim	
		Depth 23 <sup>1</sup> /2" (597)	Width 15 <sup>1</sup> /4" (387)	Height 51 <sup>3</sup> /8" (1309 51 <sup>3</sup> /8" (1309	5) 1	Price \$1654 1817	Number PSTR521212 PSTR526612	Bevel		No
	PSTR666612			65 <sup>7</sup> /8" (1673 65 <sup>7</sup> /8" (1673	,	1742 1905	PSTR661212 PSTR6666612	Applied L	No Cost Premium Finishes + \$141 See Surface	Cost Random *T Deduct \$-15 Key-Alike *Note: Be sure to order
		Pack Si	ngle Tow	er, Left	Hand	1		MM Mod2	Materials Page 6	Core/ Key Sets (PLCAK) sep-
Ĵ		Depth	Dimensions Width	Height	No. of Shelves	List Price	Catalog Number			arately (1 per unit)
		231/2" (597)	151/4" (387)	51³/8" (130 51³/8" (130	,	\$1654 1817	PSTL521212 PSTL526612			
				65 <sup>7</sup> /8" (1673 65 <sup>7</sup> /8" (1673	,	1742 1905	PSTL661212 PSTL666612	_		
	PSTL666612									
					your con Jumber h					



**Pack Pedestal Tower with Bookcase** The Pack Pedestal Tower with Bookcase combines the functionality of a pedestal with the added storage of a bookcase. The Tower is available in Right- and Left-Hand versions. The Right-Hand version is intended for placement on the righthand of a workstation with the bookcase facing inward. The Left-Hand version is intended for placement on the left-hand of a workstation with the bookcase facing inward. The Tower is constructed of painted metal and has 1-5/8" adjustable leveling glides. The bookcase unit includes adjustable shelves that can accommodate two rows of binder storage plus additional storage in the 65-7/8" high towers. The pedestal includes lockable drawers with painted metal drawer fronts. Drawers have full extension ball-bearing slides. Drawers are available with five pull options, including four applied pulls and a bevel pull extending the length of the drawer.

Available accessories include Pack Pedestal Divider/Conversion Kit(PCD), Pack Pencil Tray (HPPT), Lateral File Dividers (LFDE) and Shelf/File Dividers (SFDIV). When the key-alike lock option "T" is chosen a "disposable" core is assembled in the filing unit to temporarily secure the drawers and doors for transit. The "disposable" cores must be field replaced with Pack Core/Key Sets in order for the Pack filing unit to lock. Core/Key Sets (PLCAK) must be ordered separately or by using the keying order form.



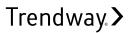
Total Cost \$1571

\$1571

N/C

N/C

N/C



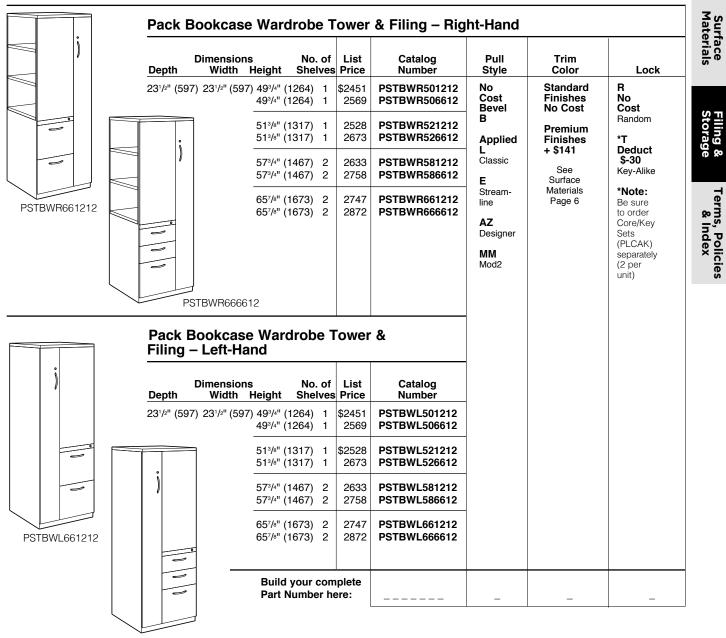
#### Pack Bookcase Wardrobe

The Pack Bookcase Wardrobe Tower & Filing Tower combines the functionality of a pedestal with the added storage of a bookcase and wardrobe. The tower is available in right- and left-hand versions. The right-hand version is intended for placement on the righthand of a workstation with the bookcase facing inward. The left-hand version is intended for placement on the left-hand of a workstation with the bookcase facing inward. The Tower is constructed of painted metal and has 1-5/8" adjustable leveling glides. The bookcase unit includes two adjustable shelves that accommodate two rows of binder storage plus additional storage in the 65-7/8" high towers. The pedestal includes lockable drawers with painted metal drawer fronts. Drawers have full-extension ballbearing slides. The wardrobe includes a two-pronged coat hook. Drawers and wardrobe are available with five pull options, including four applied pulls and a bevel pull extending the length of the drawer or wardrobe.

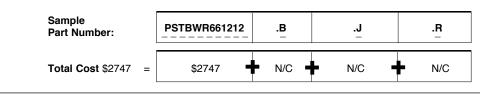
Available accessories include Pack Pedestal Divider/Conversion Kit (PCD), Pack Pencil Tray (HPPT), Lateral File Dividers (LFDE) and Shelf/File Dividers (SFDIV).

When the key-alike lock option "T" is chosen a "disposable" core is assembled in the filing unit to temporarily secure the drawers and doors for transit. The "disposable" cores must be field replaced with Pack Core/Key Sets in order for the Pack filing unit to lock. Core/ Key Sets (PLCAK) must be ordered separately or by using the keying order form. Overview & Order Information

Statement of Line



PSTBWL666612



#### Pack Single Lockers

Pack Single Lockers are available in heights to match the four and five-high Pack Lateral File and Double Door Cabinet. The units are constructed of powder-coated steel and have a locking door. Doors are 20 gauge steel. Units include a single fixed shelf, full width wardrobe bar and leveling glides. Single Lockers are available with five pull options, including four applied pulls and a bevel pull extending the length of the door. Units are available in either a Right-Hand version with the door opening to the right side or a Left-Hand version with the door opening to the left side.

When the key-alike lock option "T" is chosen, a "disposable" core is assembled in the unit to temporarily secure the door for transit. The "disposable" cores must be field replaced with Pack Core/Key Sets in order for the unit to lock. Core/Key Sets (PLCAK) must be ordered separately using design software, online order entry or by the Pack Keying Order Form.

	Depth	Dimensions Width	Height	List Price	Catalog Number	Pull Style	Trim Color	Lock Option
	18" (457) 24" (610)	12" (305)	51³/8" (1305) 51³/8" (1305)	\$1395 1412	PSLR521812 PSLR522412	No Cost	Standard Finishes	No
	18" (457) 24" (610)		65 <sup>7/8</sup> " (1673) 65 <sup>7/8</sup> " (1673)	1487 1567	PSLR661812 PSLR662412	Bevel B	No Cost Premium	Cost Random
	18" (457) 24" (610)	18" (457)	51³/8" (1305) 51³/8" (1305)	\$1441 1544	PSLR521818 PSLR522418	Applied L Classic	Finishes + \$135	Deduct \$-15 Key-Alike
	18" (457) 24" (610)		65 <sup>7</sup> / <sup>8</sup> " (1673) 65 <sup>7</sup> / <sup>8</sup> " (1673)	1681 1727	PSLR661818 PSLR662418	<b>E</b> Stream- line		*Note: Be sure
Shown			(			AZ Designer		to order Core/ Key Sets
	Pack Si	ngle Lock	MM Mod2		(PLCAK) sep- arately			
	Depth	Dimensions Width	Height	List Price	Catalog Number	WIGGE		(1 per unit)
	18" (457) 24" (610)	12" (305)	51 <sup>3</sup> / <sup>8</sup> " (1305) 51 <sup>3</sup> / <sup>8</sup> " (1305)	\$1395 1412	PSLL521812 PSLL522412	-		
	18" (457) 24" (610)		65 <sup>7</sup> / <sup>8</sup> " (1673) 65 <sup>7</sup> / <sup>8</sup> " (1673)	1487 1567	PSLL661812 PSLL662412			
	18" (457) 24" (610)	18" (457)	51³/₃" (1305) 51³/₃" (1305)	\$1441 1544	PSLL521818 PSLL522418	-		
	18" (457) 24" (610)		65 <sup>7</sup> / <sup>8</sup> " (1673) 65 <sup>7</sup> / <sup>8</sup> " (1673)	1681 1727	PSLL661818 PSLL662418			
	_ ( ( ) )		()					
' Wide Shown								
				nloto				
			uild your con					
			uild your con art Number h			_	-	-

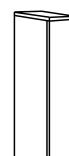


Terms, Policies & Index

Statement Overview & of Line Order Information

Surface Materials

Filing & Storage



#### **Pack Double Lockers**

Pack Double Lockers are constructed of powder-coated steel and have (2) locking doors. Units include leveling glides and a two-pronged coat hook in each locker. Double Lockers are available with five pull options, including four applied pulls and a bevel pull extending the length of the door. Shelves are 18 gauge steel and .75" thick.

Units are available in either a Right-Hand version with all the doors opening to the right side or a Left-Hand version

12" Wide

18" Wide Shown

with all the doors opening to the left side.

When the key-alike lock option "T" is chosen a "disposable" core is assembled in the unit to temporarily secure the door for transit. The "disposable" cores must be field replaced with Pack Core/Key Sets in order for the unit to lock. Core/ Key Sets (PLCAK) must be ordered separately using design software, online order entry or by the Pack Keying Order Form.

Depth	Dimensions Width	Height	List Price	Catalog Number	Pull Style	Trim Color	Lock Option	Materials
	12" (305) 18" (457)	65 <sup>7</sup> /e" (1673) 65 <sup>7</sup> /e" (1673)	\$1612 1755	PDLR661812 PDLR661818	No Cost Applied L Classic E Streamline AZ Designer MM Mod2	Standard Finishes No Cost Premium Finishes + \$135	R No Cost Random *T Deduct \$-30 Key-Alike *Note: Be sure to order Core/ Key Sets (PLCAK)	Storage & Index
Pack Do	Dimensions Width		ft-Han List Price	d Catalog Number			separately (2 per unit)	X
	12" (305)	65 <sup>7</sup> /8" (1673)	\$1612	PDLL661812				
18¹/₄" (464)	18" (457)	65 <sup>7</sup> /8" (1673)	1755	PDLL661818				

Sample PDLR661812 .L .K Part Number: \$1612 N/C -N/C N/C 

Total Cost \$1612 =

Build your complete Part Number here:

.R

#### Pack Quad Lockers

Pack Quad Lockers are constructed of powder-coated steel and have (4) locking doors. Units include a twopronged coat hook in each locker and leveling glides. The center partition is constructed of steel and 1.4" thick. Quad Lockers are available with five pull options, including four applied pulls and a bevel pull extending the length of the door.

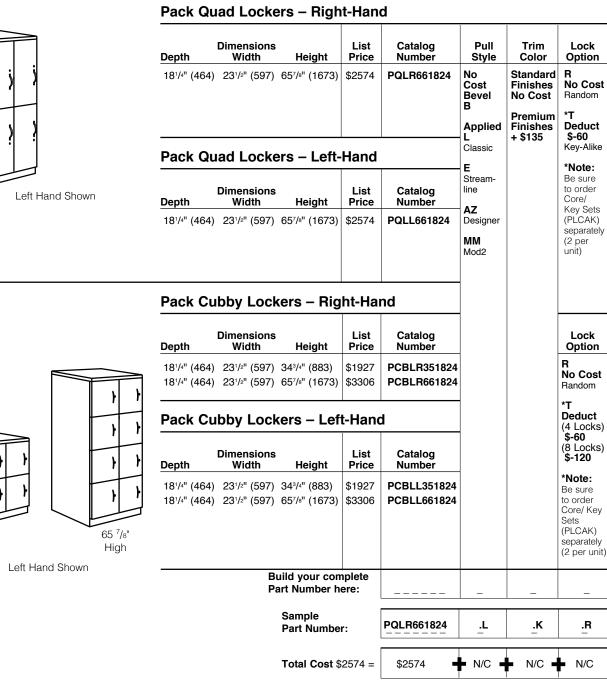
Units are available in either a Right-Hand version with all the doors opening to the right side or a Left-Hand version with all the doors opening to the left side. When the key-alike lock option "T" is chosen a "disposable" core is assembled in the unit to temporarily secure the door for transit. The "disposable" cores must be field replaced with Pack Core/Key Sets in order for the unit to lock. Core/ Key Sets (PLCAK) must be ordered separately using design software, online order entry or by the Pack Keying Order Form.

#### Pack Cubby Lockers

Pack Cubby Lockers are constructed of powder-coated steel and include (4) or (8) locking doors and leveling glides. The center partition is constructed of steel and 1.4" thick. Lockers are available with five pull options, including four applied pulls and a bevel pull extending the length of the door.

Units are available in either a Right-Hand version with all the doors opening to the right side or a Left-Hand version with all the doors opening to the left side.

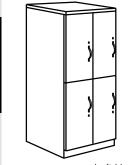
When the key-alike lock option "T" is chosen a "disposable" core is assembled in the unit to temporarily secure the door for transit. The "disposable" cores must be field replaced with Pack Core/Key Sets in order for the unit to lock. Core/ Key Sets (PLCAK) must be ordered separately using design software, online order entry or by the Pack Keying Order Form.



ling & orage

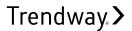
Filin Stor

Terms, Policies & Index



34 3/4"

High



#### PACK LATERAL FILES

The Pack Lateral Files are available with or without pre-installed counterbalance weights. Lateral Files are constructed of metal and include full-extension ball-bearing slides and 1-1/4" leveling glides. Drawer fronts are painted metal and are available with five pull options, including four applied pulls and a bevel pull extending the length of the drawer.

The Pack Two-High Lateral Work Surface Supporting is designed to be used under a work surface and does not have a top. A top is available separately (PSLATTOP) to change the unit from work surface supporting to freestanding.

Lateral Files come standard with locks which secure the drawer front on both sides for added security. Drawers accommodate side-to-side letter, A4, legal, EDP filing, and include a safety interlock mechanism that allows only one drawer to open at a time.

Accessories include the Pack Freestanding Traverse Kit (FSTK), Lateral File Dividers (LFDE), Pack Lateral File Tops (LFT) and Pack Lateral File Counterbalance Weights (CBWL). Note: Lateral File Counterbalance Weights are required for individual lateral files that are not ganged back-to-back.

When the key-alike lock option "T" is chosen a "disposable" core is assembled in the filing unit to temporarily secure the drawers and doors for transit. The "disposable" cores must be field replaced with Pack Core/Key Sets in order for the Pack filing unit to lock. Core/ Key Sets (PLCAK) must be ordered separately or by using the keying order form.

Terms, Policies & Index

Depth	Dimensions Width	Height	List Price	Catalog Number	Pull Style	Trim Color	Lock	rials
18 <sup>1/4"</sup> (464)	30" (762) 36" (914) 42" (1067)	27³/4" (705)	\$991 1059 1135	PSLATWS230 PSLATWS236 PSLATWS242	No Cost Bevel B	Standard Finishes No Cost	R No Cost Random	Storage
 Pack Tw	o-High La	ateral File	es		Applied L Classic	Premium Finishes + \$78 2-High	*T Deduct \$-15	Ige
Depth	Dimensions Width	Height	List Price	Catalog Number	E Streamline		Key-Alike *Note: Be sure	& =
18 <sup>1</sup> /4" (464)	30" (762) 36" (914) 42" (1067)	28³/8" (721)	\$1053 1161 1279	PSLAT230 PSLAT236 PSLAT242	Designer MM Mod2	See Surface	to order Core/ Key Sets (PLCAK)	Index
Weight	stalled Coun				NIOUZ	Materials Page 6	sep- arately (1 per	
18 <sup>1</sup> /4" (464)	30" (762) 36" (914) 42" (1067)	28³/8" (721)	\$1313 1421 1538	PSLAT230W PSLAT236W PSLAT242W			unit)	
		uild your cor art Number I			_	_	_	
		Sample Part Nu		PSLAT236	.L _	.K	.R	

Pack Two-High Lateral Files – Work Surface Supporting



\$1161

Total Cost \$1161 =

N/C 📥 N/C

• N/C

Pack Lateral Files continued

#### Pack Five-High Lateral Files

The Pack Five-High Lateral File has four lateral drawers and an overhead storage unit with a stationary shelf and a door that stores over the top.

When the key-alike lock option "T" is chosen a "disposable" core is assembled in the filing unit to temporarily secure the drawers and doors for transit. The "disposable" cores must be field replaced with Pack Core/Key Sets in order for the Pack filing unit to lock. Core/Key Sets (PLCAK) must be ordered separately or by using the keying order form.

Overview &	Order Information
Statement	of Line





Depth	Dimensions Width	Height	List Price	Catalog Number	Pull Style	Trim Color	Lock	
181/4" (464)	30" (762) 36" (914) 42" (1067)	39 <sup>7</sup> /8" (1013)	\$1360 1454 1600	PSLAT330 PSLAT336 PSLAT342	No Cost Bevel B	Standard Finishes No Cost	R No Cost	
With Pre-Ir Weight	stalled Coun	terbalance				10 0031	Random	
181/4" (464)	30" (762) 36" (914) 42" (1067)	39 <sup>7</sup> /8" (1013)	\$1619 1712 1860	PSLAT330W PSLAT336W PSLAT342W	Applied L Classic E	Premium Finishes + \$78 2-High	* <b>T</b> Deduct \$-15 Key-Alik	
Pack Fo	our-High L	ateral File	es		Streamline	+ <b>\$141</b> 3 and 4-High	*Note: Be sure	
					Designer	See	to order Core/	
Depth	Dimensions Width	Height	List Price	Catalog Number	MM Mod2	Surface Materials	Key Sets (PLCAK) sep-	
18¹/4" (464)	30" (762) 36" (914) 42" (1067)	51³/8" (1305)	\$1723 1838 1996	PSLAT430 PSLAT436 PSLAT442		Page 6	arately (1 per unit)	
With Pre-Ir Weight	stalled Coun	terbalance						
18 <sup>1/4</sup> " (464)	30" (762) 36" (914) 42" (1067)	51³/8" (1305)	\$1927 2096 2256	PSLAT430W PSLAT436W PSLAT442W				
Pack Fiv	ve-Hiah L	ateral File	es		-			
			-		-			
Depth	Dimensions Width	Height	List Price	Catalog Number				
	Dimensions Width		List Price		-			
<b>Depth</b> 18 <sup>1/4"</sup> (464)	Dimensions Width 30" (762) 36" (914)	Height 65 <sup>7</sup> /e <sup>ii</sup> (1673)	List Price \$2086 2223	Number PSLAT530 PSLAT536				
<mark>Depth</mark> 18¹/₄" (464) With Pre-Ir	Dimensions Width 30" (762) 36" (914) 42" (1067) Installed Coun	Height 65 <sup>7</sup> /e <sup>ii</sup> (1673)	List Price \$2086 2223 2426	Number PSLAT530 PSLAT536	-			
Depth 18¹/⁴" (464) With Pre-Ir Weight	Dimensions Width 30" (762) 36" (914) 42" (1067) installed Coun 30" (762) 36" (914) 42" (1067) Bu	Height 65 <sup>7/e<sup>n</sup></sup> (1673) terbalance	List Price \$2086 2223 2426 \$2290 2426 2632 pplete	Number PSLAT530 PSLAT536 PSLAT542 PSLAT530W PSLAT536W	-	_	_	

Total Cost \$1454 =

\$1454

N/C 🚽

N/C

N/C

#### Pack Six-High Lateral Files

The Pack Six-High Lateral File has five lateral drawers and an over the top storing door with roll-out shelf.

#### Pack Five-Drawer Lateral Files

The Pack Five-Drawer model has four lateral drawers and an over the top storing door with roll-out shelf.

Accessories include the Pack Freestanding Traverse Kit (FSTK), Lateral File Dividers (LFDE), Pack Lateral File Tops (LFT) and Pack Lateral File Counterbalance Weights (CBWL).

Note: Lateral File Counterbalance Weights are required for individual lateral files that are not ganged back-to-back.

When the key-alike lock option "T" is chosen a "disposable" core is assembled in the filing unit to temporarily secure the drawers and doors for transit. The "disposable" cores must be field replaced with Pack Core/Key Sets in order for the Pack filing unit to lock. Core/Key Sets (PLCAK) must be ordered separately or by using the keying order form.

	Pack Si	x-High La	teral Files						Mate
	Depth	Dimensions Width	Height	List Price	Catalog Number	Pull Style	Trim Color	Lock	Materials
	181/4" (464	) 30" (762) 36" (914) 42" (1067)	77³/º" (1965)	\$2704 3021 3275	PSLAT630 PSLAT636 PSLAT642	No Cost Bevel B	Standard Finishes No Cost	No Cost	ω -
	With Pre-Ir Weight	nstalled Cour				Applied	Premium Finishes + \$141		Storage
PSLAT630	181/4" (464	) 30" (762) 36" (914) 42" (1067)	77³/8" (1965)	\$2909 3225 3480	PSLAT630W PSLAT636W PSLAT642W	L Classic E Streamline	See Surface	<b>\$-15</b> Key-Alike <b>*Note:</b>	
	Pack Fi	ve-Drawe	r Lateral F	iles		<b>AZ</b> Designer	Page 6	Be sure to order Core/	& In
	Depth	Dimensions Width	Height	List Price	Catalog Number	MM Mod2		Key Sets (PLCAK) sep- arately	& Index
	181/4" (464	) 30" (762) 36" (914) 42" (1067)	65 <sup>7/8</sup> " (1673)	\$2182 2308 2516	PSLATD530 PSLATD536 PSLATD542			(1 per unit)	
	With Pre-Ir Weight	nstalled Cour		20.0					
	181/4" (464	) 30" (762) 36" (914) 42" (1067)	65 <sup>7</sup> /8" (1673)	\$2385 2514 2721	PSLATD530W PSLATD536W PSLATD542W				
			Build your co Part Number I			_	_		
			Sample Part Nun	nber:	PSLATD542	.В	.K_	.R_	
			Total Co	<b>st</b> \$2516	= \$2516 •	N/C	■ N/C ■	N/C	

#### Pack Lateral File w/Open Shelves

The Pack Lateral Files w/Open Shevles are available with or without pre-installed counterbalance weights. Lateral Files are constructed of metal and include full-extension ball-bearing slides and leveling glides. Drawer fronts are painted metal and are available with five pull options, including four applied pulls and a bevel pull extending the length of the drawer.

Laterals with 2 open shelves accommodate binder storage on 1 shelf. Units with 3 open shelves accommodate binder storage on two shelves. Lateral Files include locks. Drawers accommodate side-to-side letter, A4, legal, EDP filing, and include a safety interlock mechanism that allows only one drawer to open at a time.

Accessories include the Pack Freestanding Traverse Kit (FSTK), Lateral File Dividers (LFDE), Pack Lateral File Tops (LFT) and Pack Lateral File Counterbalance Weights (CBWL).

Note: Lateral File Counterbalance Weights are required for individual lateral files that are not ganged back-to-back.

When the key-alike lock option "T" is chosen a "disposable" core is assembled in the filing unit to temporarily secure the drawers and doors for transit. The "disposable" cores must be field replaced with Pack Core/Key Sets in order for the Pack filing unit to lock. Core/Key Sets (PLCAK) must be ordered separately or by using the keying order form.

l Depth	Dimensions Width	Height	No. of Shelves	List Price	Catalog Number	Pull Style	Trim Color	Lock
18 <sup>1/4</sup> " (464)	30" (762) 36" (914) 42" (1067)	51³/ª" (1305	5) 2 2 2	\$ 2109 2315 2550	PSLATS2230 PSLATS2236 PSLATS2242	No Cost Bevel B	Finishes No Cost	No Cost Randor
	30" (762) 36" (914) 42" (1067)	65 <sup>7</sup> /8" (1673	3) 3 3 3	2423 2722 3028	PSLATS2330 PSLATS2336 PSLATS2342	Applied L Classic	Premium Finishes + \$141	*T Deduc \$-15
With Pre-In	stalled Cou	nterbalance	Weight			E Streamline	See Surface	Key-Alil
18¹/4" (464)		51³⁄ª" (1305		\$ 2376 2582 2820	PSLATS2230W PSLATS2236W PSLATS2242W	<b>AZ</b> Designer	Materials Page 6	*Note Be sure to orde Core/
	30" (762) 36" (914) 42" (1067)	65 <sup>7</sup> /₀" (1673	3) 3 3 3	2690 2992 3294	PSLATS2330W PSLATS2336W PSLATS2342W	MM Mod2		Key Se (PLCAk sep- arately (1 per
Depth 18¹/₄" (464)	36" (914)	Height 65 <sup>7</sup> /8" (1673	Shelves           3)         2           2         2	Price \$ 2548 2856	Number PSLATS3230 PSLATS3236	-		
	30" (762) 36" (914) 42" (1067) 30" (762)	•	3) 2 2 2	\$ 2548	PSLATS3230			
	30" (762) 36" (914) 42" (1067)	65 <sup>7</sup> /8" (1673	3) 2 2 2 5) 3	\$ 2548 2856 3207 2941	PSLATS3230 PSLATS3236 PSLATS3242 PSLATS3330			
18 <sup>:/4"</sup> (464)	30" (762) 36" (914) 42" (1067) 30" (762) 36" (914)	65 <sup>7</sup> /8" (1673 77 <sup>3</sup> /8" (1965	<ul> <li>B) 2 2 2</li> <li>C) 3 3 3</li> <li>Weight</li> </ul>	\$ 2548 2856 3207 2941 3298 3702	PSLATS3230 PSLATS3236 PSLATS3242 PSLATS3330 PSLATS3336 PSLATS3342			
18 <sup>:/4"</sup> (464)	30" (762) 36" (914) 42" (1067) 30" (762) 36" (914) 42" (1067) stalled Course	65 <sup>7</sup> /8" (1673 77 <sup>3</sup> /8" (1965	<ul> <li>B) 2 2 2</li> <li>C) 3 3 3</li> <li>Weight</li> </ul>	\$ 2548 2856 3207 2941 3298 3702 \$ 2818 3124	PSLATS3230 PSLATS3236 PSLATS3242 PSLATS3330 PSLATS3336			
18 <sup>:/4"</sup> (464) With Pre-In	30" (762) 36" (914) 42" (1067) 30" (762) 36" (914) 42" (1067) <b>istalled Cour</b> 30" (762) 36" (914)	65 <sup>7</sup> /8" (1673 77 <sup>3</sup> /8" (1965 nterbalance	<ul> <li>B) 2 2 2</li> <li>C) 3 3 3</li> <li>Weight</li> <li>B) 2 2</li> <li>C) 2 2</li> </ul>	\$ 2548 2856 3207 2941 3298 3702 \$ 2818 3124 3476 3208	PSLATS3230 PSLATS3236 PSLATS3242 PSLATS3330 PSLATS3336 PSLATS3230W PSLATS3230W	-		
18 <sup>:/4"</sup> (464) With Pre-In	30" (762) 36" (914) 42" (1067) 30" (762) 36" (914) 42" (1067) <b>stalled Cour</b> 30" (762) 36" (914) 42" (1067) <u>30</u> " (762) 36" (914)	65 <sup>7</sup> / <sup>8</sup> " (1673 77 <sup>3</sup> / <sup>8</sup> " (1965 nterbalance 65 <sup>7</sup> / <sup>8</sup> " (1673 77 <sup>3</sup> / <sup>8</sup> " (1965	<ul> <li>a) 2 2 2</li> <li>b) 3 3 3 Weight</li> <li>b) 2 2 2 2</li> <li>c) 3 3 3</li> </ul>	\$ 2548 2856 3207 2941 3298 3702 \$ 2818 3124 3476 3208 3566 3969 plete	PSLATS3230 PSLATS3236 PSLATS3242 PSLATS3330 PSLATS3336 PSLATS3230W PSLATS3236W PSLATS3242W PSLATS3242W PSLATS3330W PSLATS3330W			

Surface Materials

 $\sim$ 

#### Pack Lateral File w/Open Shelves continued

Pack Fo	our-High	Lateral F	ile w/C	Dpen	Shelves	1	1	1
Depth	Dimensions Width	Height	No. of Shelves	List Price	Catalog Number	Pull Style	Trim Color	Lock
181/4" (464)	) 30" (762) 36" (914) 42" (1067)	77³/8" (1965	5) 2 2 2	\$3065 3434 3850	PSLATS4230 PSLATS4236 PSLATS4242	Bevel	Finishes	No Cost
With Pre-I	nstalled Cou			0000	1 3241 34242	Applied	Premium	Random
18 <sup>1</sup> /4" (464)	) 30" (762) 36" (914) 42" (1067)	77³/8" (1965	5) 2 2 2	\$3278 3645 4060	PSLATS4230W PSLATS4236W PSLATS4242W	L Classic	Finishes + \$141	*T Deduct - \$-15 Key-Aliko
	42 (1007)		2	4000	F3LA134242W	E Streamline	Materials	*Note: Be sure
						Designer	Page 6	to order Core/ Key Sets
						MM Mod2		(PLCAK) sep- arately
								(1 per unit)
			ur comp nber her			_	_	-
		Sam	ple Number:	ſ	PSLATS4236	.L	.K	.R
		Fall		l			-	

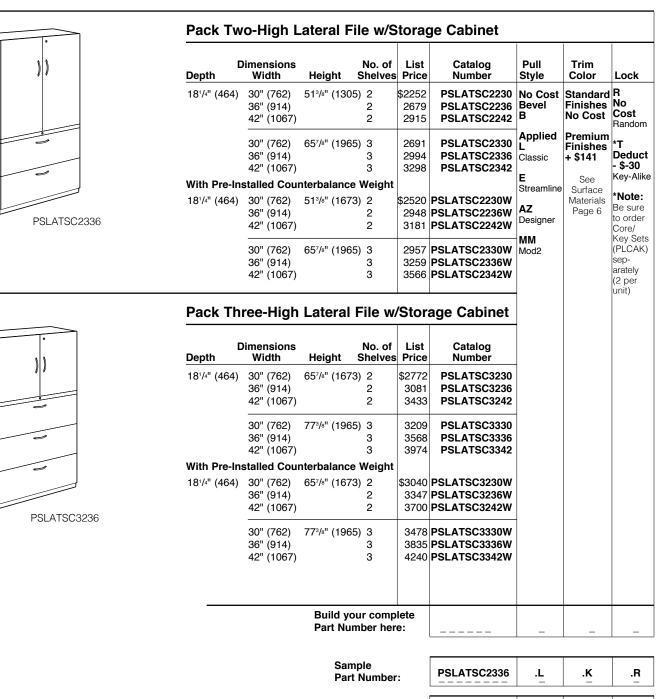
#### Pack Lateral File w/Storage Cabinets

The Pack Lateral Files with storage shelves are available with or without preinstalled counterbalance weights. Lateral Files are constructed of metal and include full-extension ball-bearing slides and 1-1/4" leveling glides. Drawer fronts are painted metal and are available with five pull options, including four applied pulls and a bevel pull extending the length of the drawer.

Lateral Files include locks. Drawers accommodate side-to-side letter, A4, legal, EDP filing, and include a safety interlock mechanism that allows only one drawer to open at a time. Laterals with 2 shelves accommodate binder storage on 1 shelf. Units with 3 shelves accommodate binder storage on two shelves.

Accessories include the Pack Freestanding Traverse Kit (FSTK), Lateral File Dividers (LFDE), Pack Lateral File Tops (LFT) and Pack Lateral File Counterbalance Weights (CBWL).

Note: Lateral File Counterbalance Weights are required for individual lateral files that are not ganged back-to-back. When the key-alike lock option "T" is chosen a "disposable" core is assembled in the filing unit to temporarily secure the drawers and doors for transit. The "disposable" cores must be field replaced with Pack Core/Key Sets in order for the Pack filing unit to lock. Core/Key Sets (PLCAK) must be ordered separately or by using the keying order form.



N/C

N/C


N/C ■

\$2994

Statement Overview & of Line Order Information

Surface Materials

Filing & Storage Pack Lateral File w/Storage Cabinets continued



Overview & S Order Information

Statement of Line

#### Pack Lateral File Counterbalance Weights

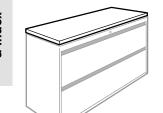
The Pack Lateral File Counterbalance Weight provides additional stability and must be used for individual lateral files that are not anchored or ganged backto-back. All hardware is included for field installation.

#### Pack Two-High Painted Metal Lateral File Top

The Pack Two-High Painted Metal Lateral Top is used to convert a Two-High Lateral - Work Surface Supporting, to a freestanding lateral. Top is a nominal 5/8" (16) thick.

Surface Materials	
Filing & Storage	

Description	Pieces	List Price	Catalog Number
For Two- and Three-High Units	4	\$259	PSLAT23CW
For Four- and Five-High Units including Five-Drawer	3	204	PSLAT45CW



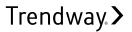
#### Pack Two-High Painted Metal Lateral File Top Dimensions Catalog Number Trim Nominal Nominal List Price Color Width Depth 181/4" (464) PSLATTOP30 Standard 30" (762) \$232 Finishes 36" (914) 42" (1067) 247 PSLATTOP36 No Cost PSLATTOP42 259 Premium Finishes + \$25 See Surface Materials Page 6 **Build your complete** Part Number here:



Statement Overview & of Line Order Information

Filing &

Terms, Policies & Index



#### **Pack Lateral File Tops**

Pack Lateral File Tops are sized to be used with Pack Two-Drawer, Three-Drawer, Four-Drawer and Five-Drawer Lateral Files. They are available for use with a single lateral file or combination of two or four lateral files. Lateral File Tops have a high-pressure laminate or Thermofused laminate surface with vinyl edge. Tops are nominal 11/4" (32) thick on high-pressure laminate and nominal 1" (25) thick on Thermofused laminate. Thermofused laminate is only available with matching edge color.

Note: 181/4" (464)-deep Lateral File Tops are sized to fit between Return Panels and can also be used in freestanding applications. 361/2" (927)-deep Lateral File Tops are sized for freestanding applications only.

For non-standard sizes, contact Trendway Custom Solutions 1-800-893-8117.

See Lateral File Top Specification Guide in the Planning section.

Note: Lateral File Tops cannot be used in place of counterbalance weights, ganging or anchoring.

nformation	rview &
0	Sta

Over Order II

tement f Line

Surface Materials

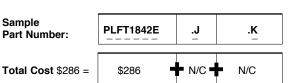
# ng

Nominal Depth	Dimen: Nominal Width	sions Actual Depth	Actual Width		List Printinate G		Catalog Number	Laminate Color	Edge Color
18 <sup>1</sup> /4" (464)		18 <sup>1</sup> /2" (470)	29 <sup>15</sup> /16" (760)	\$236	\$248	\$292	PLFT1830E		
107* (404)	36" (702) 36" (914)	10/2 (470)	35 <sup>15</sup> / <sub>16</sub> " (913)	258	φ240 276	φ292 342	PLFT1836E	See	See
	42" (1067)		41 <sup>15</sup> / <sub>16</sub> " (1065)	286	304	370	PLFT1842E	Surface	Surface
	60" (1524)		59 <sup>15</sup> / <sub>16</sub> " (1522)	363	389	488	PLFT1860E	Materials Page 7	Materials Page 6
	66" (1676)		65 <sup>15</sup> / <sub>16</sub> " (1675)	394	420	519	PLFT1866E	rage /	l ugo o
	72" (1829)		71 <sup>15</sup> /16" (1827)	421	447	546	PLFT1872E		
	78" (1981)		77 <sup>15/16"</sup> (1980)	424	450	549	PLFT1878E		
	84" (2134)		8315/16" (2132)	425	451	550	PLFT1884E		
361/2" (927)	30" (762)	36³/4" (933)	30³/16" (767)	\$343	\$369	\$468	PLFT3630E		
(0)	36" (914)	()	36 <sup>3</sup> /16" (919)	388	421	546	PLFT3636E		
	42" (1067)		42 <sup>3</sup> /16" (1072)	434	487	692	PLFT3642E		
	60" (1524)		60 <sup>3</sup> /16" (1529)	495	536	691	PLFT3660E		
	66" (1676)		66 <sup>3/16</sup> " (1681)	555	608	813	PLFT3666E		
	72" (1829)		72³/16" (1834)	570	623	828	PLFT3672E		
	78" (1981)		78 <sup>3</sup> /16" (1986)	575	628	833	PLFT3678E		
	84" (2134)		84 <sup>3</sup> /16" (2138)	580	633	838	PLFT3684E		

#### Pack Lateral File Tops – Thermofused Laminate

Nominal Depth	Dimer Nominal Width	nsions Actual Depth	Actual Width	Therr 1	List Price nofused Grade 2	Catalog Number	Top/Edge Color
 18¹/₄" (464)	30" (762) 36" (914) 42" (1067) 60" (1524) 66" (1676) 72" (1829) 78" (1981) 84" (2134)	18¹/₂" (470)	$\begin{array}{c} 29^{15}/16^{H} \ (760) \\ 35^{15}/16^{H} \ (913) \\ 41^{15}/16^{H} \ (1065) \\ 59^{15}/16^{H} \ (1522) \\ 65^{15}/16^{H} \ (1675) \\ 71^{15}/16^{H} \ (1827) \\ 77^{15}/16^{H} \ (1980) \\ 83^{15}/16^{H} \ (2132) \end{array}$	\$195 210 233 295 321 343 348 349	\$201 216 248 310 336 358 377 378	ZFPLFT1830 ZFPLFT1836 ZFPLFT1842 ZFPLFT1860 ZFPLFT1866 ZFPLFT1872 ZFPLFT1878 ZFPLFT1878	See Surface Materials Page 6
36 <sup>1/2"</sup> (927)	30" (762) 36" (914) 42" (1067) 60" (1524) 66" (1676) 72" (1829) 78" (1981) 84" (2134)	36³/4" (933)	30 <sup>3</sup> /16 <sup>11</sup> (767) 36 <sup>3</sup> /16 <sup>11</sup> (919) 42 <sup>3</sup> /16 <sup>11</sup> (1072) 60 <sup>3</sup> /16 <sup>11</sup> (1529) 66 <sup>3</sup> /16 <sup>11</sup> (1581) 72 <sup>3</sup> /16 <sup>11</sup> (1884) 78 <sup>3</sup> /16 <sup>11</sup> (1986) 84 <sup>3</sup> /16 <sup>11</sup> (2138)	\$281 317 354 404 455 464 469 477	\$296 332 383 433 505 514 536 544	ZFPLFT3630 ZFPLFT3636 ZFPLFT3642 ZFPLFT3660 ZFPLFT3666 ZFPLFT3672 ZFPLFT3678 ZFPLFT3678	
			(		your complete lumber here:		

Sample Part Number:



#### PACK LATERAL FILE ACCESSORIES

Pack Freestanding Traverse Kit

The Pack Freestanding Traverse Kit converts Pack Freestanding Lateral Files and File Centers from standard side-toside filing to front-to-back filing.

Note: For each drawer, order one kit for 30" (762)- and 36" (914)-wide lateral files; order two kits for 42" (1067)-wide lateral files. See Lateral File Front-to-Back Conversion Bar Application Guide in the Planning section for further information.

Available in Black only.

D

#### Lateral File Dividers

The Lateral File Dividers are freestanding dividers that securely attach magnetically to a shelf or drawer bottom.

Available in Black only.

#### Pack Label Holders

Pack Label Holders attach to Pack filing units. Packaged in boxes of 10 label holders with 10 labels

Description		List Price	Catalog Number
18¹/₄" (464) deep	laterals (Includes 2 bars)	\$23	FSTK
Lateral File	Dividers		
Dimens Depth Wic	ions Ith Height	List Price	Catalog Number
8" (203) 4" (1 Includes 3 divider		\$101	LFDE
Pack Label		List	Catalog
Description Includes 10 label holders and 10 La	For use with: Applied Pull Fronts abels	\$41	Number ZLHA
	Build you Part Num	r complete ber here:	

Sample Part Number:	
Total Cost \$101 =	\$101

Statement Overview & of Line Order Information

Surface Materials

Filing & Storage

#### Pack Double-Door Storage Cabinets

Pack Double-Door Storage Cabinets are available in heights to match the two, three, four and five-high Pack Lateral Files. The units are constructed of painted metal and have locking doors. Painted metal shelves adjust vertically in 1½" increments.The Storage Cabinets are available with five pull options, including four applied pulls and a bevel pull extending the length of the door.

The Pack Work Surface Supporting Double Door Storage Cabinet is designed to be used under a work surface and does not have a top. A top is available separately to change this unit from work surface supporting to freestanding.

Note: Lateral File Tops (PLFT and/or ZFPLFT) can be used on Pack Double-Door Storage Units to create credenzas or file islands. Use PSDDTOP to transform a Two-High Work Surface Supporting Double Door to a freestanding one. When the key-alike lock option "T" is chosen a "disposable" core is assembled in the filing unit to temporarily secure the drawers and doors for transit. The "disposable" cores must be field replaced with Pack Core/ Key Sets in order for the Pack filing unit to lock. Core/Key Sets (PLCAK) must be ordered separately or by using the keying order form.

Additional storage shelves (SS) are available.

Depth	Dimensions Width	Height	Number of Shelves	List Price	Catalog Number	Pull Style	Trim Color	Lock
181/4" (464)	36" (914)	27³/4" (705)	) 1-Shelf	\$1090	PSDDWS236	No Cost Bevel B	Standard Finishes No Cost	R No Cost Random
Pack Tv	vo-High D	ouble-D	oor Stor	age C	abinets	Applied L Classic	Premium Finishes + \$78 2-High	*T Deduct \$-15
Depth	Dimensions Width		Number of Shelves		Catalog Number	E Streamline	+ <b>\$141</b> 3 and 5-High	Key-Alike *Note: Be sure
18 <sup>1</sup> /4" (464)		28³/º" (721		\$1120 1128 1436	PSDD230 PSDD236 PSDD242	Designer <b>MM</b> Mod2	See Surface Materials Page 6	to order Core/Key Sets (PLCAK) separately
Pack Th	nree-High	Double-	Door Sto	orage	Cabinets			(1 per unit)
Depth	Dimensions Width	Height	Number of Shelves	List Price	Catalog Number			
181/4" (464)	30" (762) 36" (914) 42" (1067)	39 <sup>7/8</sup> " (101	3) 2 2 2	\$1315 1323 1732	PSDD330 PSDD336 PSDD342			
Pack Fo	our-High [	Double-D	Door Sto	rage C	Cabinets			
Depth	Dimensions Width	Height	Number of Shelves	List Price	Catalog Number			
181/4" (464)	30" (762) 36" (914) 42" (1067)	51³/8" (130	5) 3 3 3	\$1790 2005 2085	PSDD430 PSDD436 PSDD442			
			ild your com t Number h			_	_	
		s	ample	ĺ				

#### Pack Double-Door Storage Cabinets

Pack Double-Door Storage Cabinets are available in heights to match the two, three, four and five-high Pack Lateral Files. The units are constructed of painted metal and have locking doors. Painted metal shelves adjust vertically in 1-1/2" increments.The Storage Cabinets are available with five pull options, including four applied pulls and a bevel pull extending the length of the door.

The Pack Work Surface Supporting Double Door Storage Cabinet is designed to be used under a work surface and does not have a top. A top is available separately to change this unit from work surface supporting to freestanding.

Note: Lateral File Tops (PLFT and/ or ZFPLFT) can be used on Pack Double-Door Storage Units to create credenzas or file islands. Use PSDDTOP to transform a Two-High Work Surface Supporting Double Door to a freestanding one.

#### Pack Double-Door Wardrobe Cabinets

The Pack Wardrobe Cabinet is constructed of painted metal and has locking doors. The Wardrobe Cabinet matches the height of the same High Pack Lateral File, and Double-Door Storage Cabinet. Includes one painted metal shelf with attached, full-width wardrobe bar.

Additional Storage Shelves (SS) are available.

When the key-alike lock option "T" is chosen a "disposable" core is assembled in the filing unit to temporarily secure the drawers and doors for transit. The "disposable" cores must be field replaced with Pack Core/Key Sets in order for the Pack filing unit to lock. Core/Key Sets (PLCAK) must be ordered separately or by using the keying order form.

Depth	Dimensions Width	Height	Number of Shelves	List Price	Catalog Number	Pull Style	Trim Color
18 <sup>1/4"</sup> (464)	30" (762) 36" (914) 42" (1067)	65 <sup>7</sup> /8" (1629	9) 4 4 4	\$1918 1923 2446	PSDD530 PSDD536 PSDD542	No Cost Bevel B (Not available	Standard Finishes No Cost Premium
Pack Si	x-High Do	ouble-Do	or Stora	ge Ca	abinets	on six- high unit)	Finishes
Depth	Dimensions Width	Height	Number of Shelves	List Price	Catalog Number	Applied L Classic	See Surface
	30" (762) 36" (914) 42" (1067)	77³/º" (196	5) 5 5 5	\$2466 2581 2722	PSDD630 PSDD636 PSDD642	E Streamline AZ Designer	Materials Page 6
Pack Fiv	ve-High D	ouble-D	oor War	drobe	Cabinet	MM Mod2	
Depth	Dimensions Width	Height	Number of Shelves	List Price	Catalog Number		
18 <sup>1/4</sup> " (464)	36" (914)	65 <sup>7</sup> /8" (1629	) 1-Shelf	\$1767	PSWR536	-	
Pack Si	x-High Do	ouble-Do	or Ward	robe	Cabinet	-	
Depth	Dimensions Width	Height	Number of Shelves	List Price	Catalog Number		
Depth 18 <sup>1/4"</sup> (464)	Width		Shelves			-	
	Width	Height	Shelves	Price	Number	-	
	Width	Height	Shelves	Price	Number		
	Width	Height	Shelves	Price	Number		
	Width	Height 77³/³" (1965	Shelves	Price \$2581	Number	_	



Five-High

Filing & Storage

#### DOUBLE-DOOR, AND WARDROBE ACCESSORIES

#### **Storage Shelves**

The Storage Shelf fits in Pack Double-Door Storage Cabinets for additional shelf space. Includes 4 shelf clips.

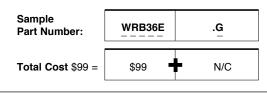
#### Wardrobe Bars

The Wardrobe Bar converts a fivehigh Double-Door Storage Unit to a Wardrobe Unit. Wardrobe Bar attaches to the Storage Shelf.

### Pack Two-High Double-Door Cabinet Top

The Pack Two-High Cabinet Double-Door Top includes the top to retrofit a Two-High Double-Door Storage Cabinet – Work Surface Supporting to a freestanding Double-Door.

	Storage S	Sherves				
	Depth	Dimensions Width	Height	List Price	Catalog Number	Trim Color
	15³/ª" (391) 15³/ª" (391) 15³/ª" (391)	30" (762) 36" (914) 42" (1067)	1" (25) 1" (25) 1" (25)	\$81 \$81 \$81	SS30E2 SS36E2 SS42E2	Standard Finishes No Cost Premium Finishes + \$25
	Wardroba	Boro (Eor	Five-High Doubl		orogo Unit)	See Surface Materials Page 6
La .	wardrobe	Bais (FUI	Five-nigh Doub			
		Dimensions Width	Height	List Price	Catalog Number	
		36" (914)	1" (25) Diameter	\$99	WRB36E	
	Pack Dou	uble-Door	Cabinet Top			
	Depth	Dimensions Width	Height	List Price	Catalog Number	
	18'/4" (464)	36" (914)	<sup>5</sup> /8" (16)	\$247	PSDDTOP36	



#### Pack Floor-Supported File Center

The Pack file center combines the functionality of a pedestal and Pack lateral file into a single cabinet that fits below a systems work surface.

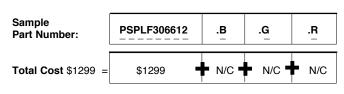
Available accessories include the Pack freestanding traverse kit (FSTK) for front-to-back filing, lateral file dividers (LFDE) and label holders (ZLHA).

Note: Floor-Supported file center must be attached to a panel-mounted work surface or a desk unit.

When the key-alike lock option "T" is chosen a "disposable" core is assembled in the filing unit to temporarily secure the drawers and doors for transit. The "disposable" cores must be field replaced with Pack Core/Key Sets in order for the Pack filing unit to lock. Core/Key Sets (PLCAK) must be ordered separately or by using the keying order form.

Surface Materials	
-iling & Storage	PSPLF306612

1299 PSPLF300012 B No Cost Co PSPLF301212 B No Cost Co Applied L Classic Finishes * Streamline See Surface Materials Page 6 Cor MM Mod2 (PL Sep Surface Az Designer Materials Page 6 Cor Key (PL	Depth	Dimensions Width	Height	List Price	Catalog Number	Pull Style	Trim Color	Lock
	18 <sup>3</sup> / <sup>8</sup> " (467)	301/2" (775)	27 <sup>3</sup> /4" (705)	1299	PSPLF306612	Bevel B Applied L Classic E Streamline AZ Designer MM	Finishes No Cost Premium Finishes + \$78 See Surface Materials	No Cost Randor



Terms, Policies Filing & & Index Storage

#### Pack Freestanding Pedestals

Freestanding Pedestals are available in 3 depths to work with different work surface depths. Units can be placed under the work surface but are not work surface supporting. Shallower depths allow access behind the pedestal for plug accessibility and cable management. Pedestals include lockable drawers with painted metal drawer fronts and full extension ball-bearing slides and a factory installed counterbalance weight. Drawers are available with

five pull options, including four applied pulls and a bevel pull extending the length of the drawer. Available accessories include Pack Pedestal Divider/Conversion Kit (PCD), Pack Pencil Tray (HPPT).

		eestandin	•	-				
	Depth	Dimensions Width	Height	List Price	Catalog Number	Pull Style	Trim Color	Lock
	18 <sup>7</sup> /8" (479)	151/4" (387)	27³/4" (705)	\$683 724	PSPFSTD191212 PSPFSTD196612	No Cost Bevel	Standard Finishes	No
	217/8" (556)	151/4" (387)	27³/4" (705)	\$697 739	PSPFSTD221212 PSPFSTD226612	В	No Cost	Cost Random
D196612	27 <sup>7</sup> /8" (708)	151/4" (387)	27³/4" (705)	\$751 793	PSPFSTD281212 PSPFSTD286612		Premium Finishes + \$63	*T Deduct \$-15
						<b>E</b> Streamline	See Surface Materials	Key-Alike *Note:
						<b>AZ</b> Designer	Page 6	Be sure to order Core/
						MM Mod2		Key Sets (PLCAK) sep-
								arately (1 per unit)
SPFSTD226612								,
SPFSTD286612								
		Bui Par	ld your con t Number h	nplete ere:		_	_	_
			Sample Part Numbe	r:	PSPFSTD221212	.B _	.J _	.R _
			Total Cost \$	607 -	\$697	■ N/C ■	N/C	

#### Pack Support Pedestals

The Work Surface Supporting Pedestal mounts beneath the work surface. Pedestals include lockable drawers with painted metal drawer fronts, full extension ball-bearing slides, 1<sup>5</sup>/<sup>8</sup> leveling glides and mounting hardware. Drawers are available with five pull options, including four applied pulls and a bevel pull extending the length of the drawer.

Available accessories include Pack Pedestal Divider/Conversion Kit (PCD), Pack Pencil Tray (HPPT).

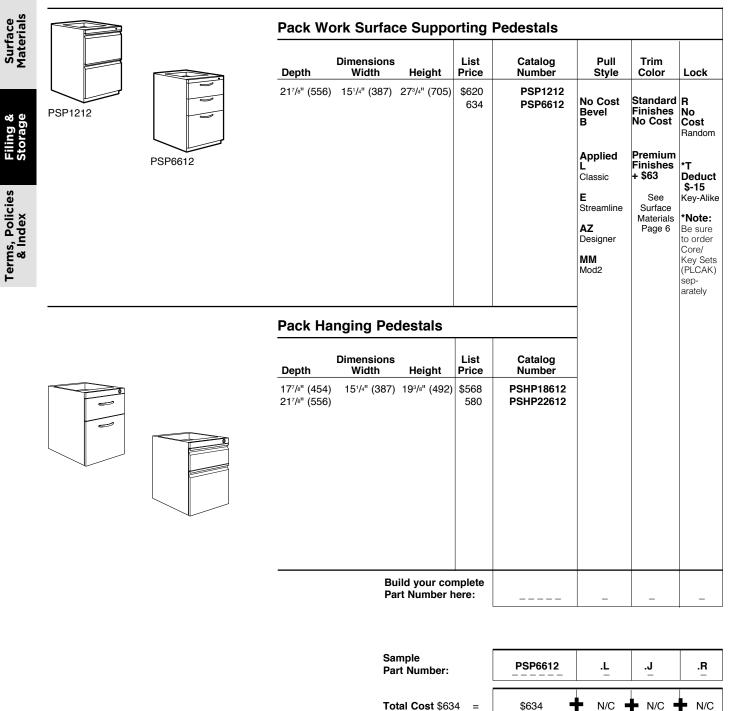
#### **Pack Hanging Pedestals**

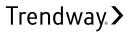
The Hanging Pedestal suspends beneath the work surface. It includes lockable drawers with painted metal fronts, full extension ball-bearing slides and mounting hardware. Drawers are available with four pull options, including four applied pulls and an integral bevel pull.

Available accessories include Pack Pedestal Divider/Conversion Kit (PCD), Pack Pencil Tray (HPPT).

Freestanding desks with two full end panels can accommodate up to 2 hanging pedestals per desk. Freestanding desk with P-Leg supports, returns and system work surfaces, when attached next to an end panel or panel return with support brackets, can accommodate one hanging pedestal.

When the key-alike lock option "T" is chosen a "disposable" core is assembled in the filing unit to temporarily secure the drawers and doors for transit. The "disposable" cores must be field replaced with Pack Core/Key Sets in order for the Pack filing unit to lock. Core/ Key Sets (PLCAK) must be ordered separately or by using the keying order form.





#### **Pack Mobile Pedestals**

The Mobile Pedestal includes two locking and two non-locking casters, lockable drawers with painted metal drawer fronts, full extension ball-bearing slides, and a factory installed counterbalance weight. Drawers are available with five pull options, including four applied pulls and a bevel pull extending the length of the drawer.

Available accessories include Pack Pedestal Divider/Conversion Kit (PCD), Pack Pencil Tray (HPPT).

#### Pack <sup>3</sup>/<sup>4</sup> Mobile Pedestals

The Mobile Pedestal includes two locking and two non-locking casters, lockable drawers with painted metal drawer fronts, full extension ball-bearing slides, and a factory installed counterbalance weight. Drawers are available with five pull options, including four applied pulls and a bevel pull extending the length of the drawer.

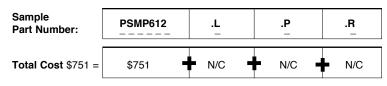
The <sup>3</sup>/<sub>4</sub> Mobile Pedestal can be teamed with a cushion top, providing guest seat and storage in one piece.

Available accessories include Pack Pedestal Divider/Conversion Kit (PCD), Pack Pencil Tray (HPPT).

Note: All Pack Mobile Pedestals are sold with a pull on the lock strip. If an Applied Pull is specified for the drawers, the lock strip pull will match. If a Bevel Pull is specified, the lock strip will feature a simple generic pull. Overview & Order Information

Statement of Line

	Dimensions		List	Catalog	Pull	Trim	
Depth	Width	Height	Price	Number	Style	Color	Lock
217/8"	(556) 151/4" (387)	273/8" (695)	\$691 748	PSMP1212 PSMP6612	No Cost Bevel	Standard Finishes	R No
187/8"	(479)		691 748	PSMP181212 PSMP186612	В	No Cost	Cost Random
277/8"	(708)		881 930	PSMP271212 PSMP276612	Applied L Classic	Premium Finishes + \$63	*T Deduct
			930	PSWIP270012	Е	See	\$-15 Key-Alik
					Streamline	See Surface Materials	*Note:
					<b>AZ</b> Designer	Page 6	Be sure to order
Pack	Mobile Pede	estals w/I	Pencil	Drawer	<b>MM</b> Mod2		Core/Key Sets (PLCAK)
Depth	Dimensions Width	Height	List Price	Catalog Number			separatel (1 per unit)
18 <sup>7</sup> /8"( 21 <sup>7</sup> /8"( 27 <sup>7</sup> /8"(			\$823 878 1024	PSMP183612 PSMP213612 PSMP273612			
Pack	<sup>3</sup> /4 Mobile Pe	edestals					
Depth	Dimensions Width	Height	List Price	Catalog Number			
	56) 15 <sup>1</sup> /4" (387)	• •	\$751	PSMP612			
187/8" (2 277/8" (7	.79) 15 <sup>1</sup> /4" (387) '08) 15 <sup>1</sup> /4" (387)		653 826	PSMP18612 PSMP27612			
	Bi	uild your cor	nplete				



#### Pack Mobile Pedestal Cushion

The Pedestal Cushion includes a 1" thick upholstered cushion and four attached Velcro tabs to affix cushion. This cushion top can only be used on Pack Mobile Pedestals.

When the key-alike lock option "T" is chosen a "disposable" core is assembled in the filing unit to temporarily secure the drawers and doors for transit. The "disposable" cores must be field replaced with Pack Core/Key Sets in order for the Pack filing unit to lock. Core/Key Sets (PLCAK) must be ordered separately or by using the keying order form.

## PEDESTAL AND FILE CENTER ACCESSORIES

#### Pack Pedestal Divider/Conversion Kit (Also for use with File Centers) The Pedestal Divider/Conversion Kit

The Pedestal Divider/Conversion Kit is used to divide drawer space in the 6" (152) drawer. The 12" (305) Divider/ Conversion Kit is used to divide and compress letter size files, or can convert the 12" (305) drawer to side-to-side or legal-size filing.

Available in Black only.

#### Pack Pencil Tray

The Pencil Tray organizes small items in both the 6" (152) and 12" (305) Pack Pedestal drawers and Lateral File Center drawers.

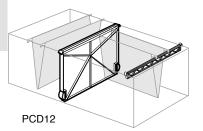
Available in Black only.

	ensions Pedestal					Fa	List F abric (	Price Grade					Catalog	Seating Fabric
Depth	Width	Α	В	С	D	Е	F	G	н		J	K	Number	Color
														See
217/8" (556)	15¹/₄" (387)	\$211	\$233	\$249	\$272	\$301	\$328	\$361	\$395	\$412	\$436	\$465	MPCTK	Seating pr
187/8" (479)	. ,	211	233	249	272	301	328	361	395	412	436	465	<b>MPCTK1915</b>	book
277/8" (708)		247	272	299	329	364	397	451	504	531	562	596	<b>MPCTK2815</b>	Surface
· · · ·														Material section

Pack Pedestal Divider/Conversion Kit

Surface Materials

Statement Overview & of Line Order Information

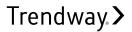


Width         Dimensions Height           12³/4" (324)         4 <sup>5</sup> /9" (117) 9 <sup>5</sup> /9" (244)	Description Includes 5 dividers. Includes 5 dividers and conversion bars.	List Price \$50 82	Catalog Number PCD6 PCD12
Pack Pencil Tray		List	Catalog



Depth	Dimensions Width	Height	Description	List Price	Catalog Number
51/2" (140)	13³/8" (340)	1" (25)	Includes 1 pencil tray.	\$18	НРРТ
			Build you Part Numi	r complete ber here:	

	Sample Part Number:	HPPT
	Total Cost \$18 =	\$18
121		November 2021



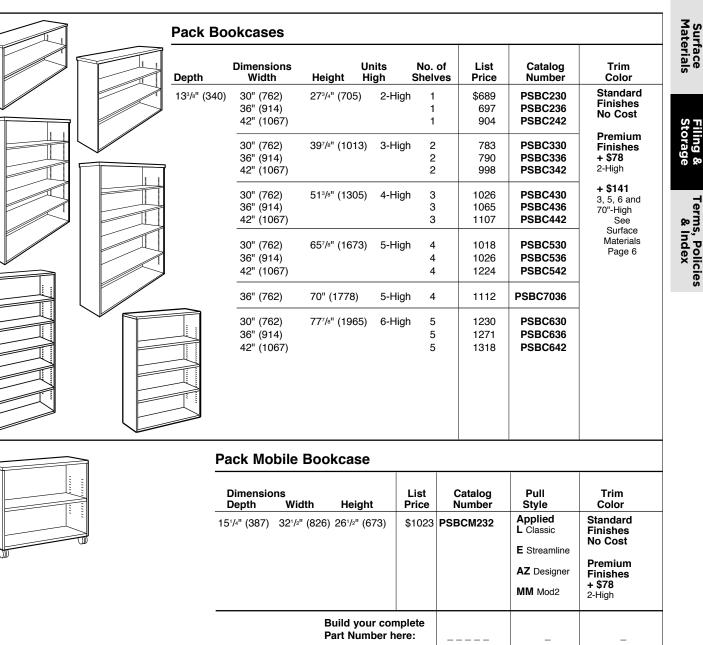
#### Pack Bookcases

The Bookcase is complete with metal top and base with leveling glides. Leveling glide allows for 5/8" (16) adjustment. The bookcase is constructed of painted metal. The outside panels are flush with the sides of the bookcase top for no-gap allowance in side-by-side applications. The shelves are 1" (25)-thick, and adjust in 1/2" (13)-height increments. All Bookcase heights are designed to accommodate standard binders on all but one shelf on each unit.

Available accessories include Shelf/File Dividers (SFDIV) and Bookcase Shelves (BCBS36).

#### Pack Mobile Bookcase

The mobile bookcase comes standard with black casters, two (2) locking and two (2) non-locking. The bookcase is available with optional pull styles. Pulls are located on both sides of the unit.



Statement of Line

Overview & Order Information

Sample

Part Number:

Total Cost \$1026 =

PSBC536

\$1026

.Υ

N/C

#### **Pack Bookcase Shelves**

Bookcase Shelves are used for additional shelf space. Includes one shelf and mounting hardware.

#### Shelf/File Dividers

Shelf/File Dividers are freestanding dividers that securely attach magnetically to a shelf or drawer bottom. Includes three dividers. Available in all trim colors.



Statement Overview & of Line Order Information

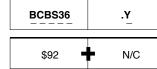


	D 1
ſ.	
10	2
Η,	
	<u> </u>

Fits Bookc Width		Dimensions Actual Width	Height	List Price	Catalog Number	Trim Color
30" (762) 36" (914) 42" (1067)	12 <sup>7</sup> /₅" (327)	30" (762) 33 <sup>5</sup> / <sup>a</sup> " (854) 42" (1067)	1" (25)	\$92 \$92 \$92	BCAS30 BCBS36 BCCS42	Standard Finishes No Cost Premium Finishes + \$25 See Surface Materials Page
Shelf/Fil	e Dividers	6				
Shelf/Fil Depth	<b>e Dividers</b> Dimensions Width	<b>B</b> Height		List Price	Catalog Number	Trim Color
	Dimensions					
Depth	Dimensions Width 4" (102)	Height		Price	Number	Color

Part Number here:

Sample BCBS36 Part Number:



## **Terms & Policies**

Terms & Policies	44
Warranty	47
Index	48

#### 1. Prices

Prices shown in this price list are F.O.B. origin, freight prepaid, in the contiguous United States. Trendway Corporation reserves the right to change prices without notice. Trendway may implement price changes effective at time of shipment if shipping date is more than 120 days from date written order was received by Trendway.

Pricing for shipments outside the contiguous United States will be based on the port of departure. Freight will be prepaid to port of departure.

List prices include coverage of prepaid standard, Trendway-specified freight cost.

#### 2. Order Placement

Trendway Corporation requires all orders to be submitted electronically via on-line order entry at www. trendealer.com, or in writing following Ordering Procedures on page 1. Trendway recommends using design software for larger projects which allows the dealer to design, specify, and enter an order more efficiently and accurately which will assure completeness and avoid errors and duplications. The Buyer assumes all responsibility for the correct content of any order which has been acknowledged.

#### 3. Confirmation

Upon receiving an order, Trendway Corporation will send an acknowledgement with exact pricing information and scheduled shipping date. Orders can also be confirmed on-line at www.trendealer.com. Customer is responsible for checking acknowledgements to ensure that the order is correct. Order will be processed as acknowledged.

#### 4. Lead-Times

Trendway Corporation reserves the right to alter lead times as demand for products fluctuate. Stated leadtimes begin after a complete order is entered and scheduled. Shipments are subject to product availability. Special products and larger orders may extend lead-times. Orders placed by dealers without a requested delivery date will be assigned a delivery date of 4 weeks for standard product orders and 6 weeks for custom product orders. Please contact your customer care representative for exact lead-times.

#### 5. Buyer's Credit

If, in the judgment of Trendway, the financial condition of the Buyer at any time does not justify the terms specified, Trendway may at any time

by notice to the Buyer require prepayment or other terms of payment differing from those specified in Section 8 or other satisfactory security to insure prompt payment of invoices.

#### 6. Order Changes

To change an order, the customer must call Trendway Customer Care for order status. If approved, the customer must confirm the changes in writing to Trendway Corporation. Customer agrees to accept any and all charges involved in altering an order. This includes payment, determined by Trendway, for product already in production. Changes in orders also may result in delayed shipments.

#### 7. Cancellation

All cancellations must be approved by Trendway Corporation. **Orders in production cannot be cancelled without incurring substantial or full purchase price.** Customers shall agree to accept any and all charges involved in the cancellation transaction, as determined by Trendway. Nonstandard items may not be cancelled.

#### 8. Terms of Sale

Terms of sale on all invoices to approved Trendway customers are Net 30 days from date of invoice. These terms may be changed at any time by Trendway Corporation based on credit rating information available on specific customers. Payment in advance may be requested at the discretion of Trendway without explanation.

#### 9. Taxes

Prices listed do not include any federal, state, local, or other taxes. Purchaser agrees to pay or reimburse any such taxes that Trendway Corporation, Trendway Corporation subcontractors, or suppliers are required to pay. For shipments to AZ, CA, CO, DC, FL, GA, IL, IN, KS, MA, MI, MN, MS, NJ, NY, OH, PA, TX and Canada, add appropriate tax rate. All authorized dealers should ensure that a resale exemption certificate is on file with Trendway Corporation.

#### 10. Past-Due Accounts

Past-due accounts will be charged 1.5% per month. This is an annual rate of 18% or the highest legal rate on the unpaid balance. The purchaser agrees to pay all collection agency fees, court costs, and/or reasonable attorney fees incurred by Trendway in the collection of past-due balances.

#### 11. Customer's Own Material (COM)

The Trendway COM program allows customers to use special materials. By complying with the COM testing for manufacturability procedure in the steps below, Trendway will be able to identify if your material is appropriate for application to the products you specify.

To comply with the COM process, please follow these steps:

- 1. Select the COM material.
- 2. Check first with www.trendealer.com/ COM Library, to determine if this material has already passed testing for manufacturability on the intended product.
- 3. If the material is pre-approved in the COM Library, customer must submit a *COM Order Submission Form* (available from Trendway Customer Care Representative).
- 4. If the material requested is not in the COM Library, customer must submit a *COM* test request on-line at www.trendealer.com, send a sample of the COM material (see Test Yardage Requirements below), and include a list of Trendway product numbers designated for the COM application. Material sample should include pattern name, pattern number and color, manufacturer, direction material should be applied, and Control number from the COM Request Form automated e-mail response.
- 5. Ship COM samples to:
  - U.S. Mail and UPS, FedEx Shipment: Trendway Corporation 13467 Quincy Street Holland, MI 49424 Attn: COM Request
- 6. You will be notified within five working days of receiving the material sample by Trendway, whether your COM has been approved or disapproved for application.

TEST YARDAGE REQU	IREMENTS
Capture Tiles Choices panels Fabric screens Flipper doors Intrinsic Freestanding Ped Cushions Seating	1 yard 1½ yards 2 yards ²/₃ yard 1 yard 1 yard Trendway requests
Seating - Parley Seating - Zego Tackboards TrendWall Volo tiles	1 yard 1½ yards 1 yard 4 yards 4 yards

**NOTE:** Most fabric houses have a yardage minimum or an upcharge on less than one-yard cuts.

**NOTE:** All COM applications are priced at Grade 1 or Grade A.

If Buyer desires to use his own material

Surface Materials

Filing & Storage

Policies Idex

Terms, & In

in the production of Trendway's products, it is necessary to obtain the prior written consent of Trendway. Material provided by the Buyer shall be shipped to seller, freight prepaid, and all risk of loss or damage shall remain with Buyer. Buyer must assume responsibility for any use spoilage that takes place in the course of processing or during transportation. Buyer hereby holds Trendway harmless against any and all claims for loss, liability, injury, or damage arising from use of customer material; and Buyer takes full responsibility for performance and quality of customer material. Buyer should also be aware that Buyerfurnished materials will not qualify for UL Listings and may not meet fire codes. Please discuss specific concerns and special needs with Trendway Customer Care PRIOR to placing your order.

#### 11a. Custom Color

Trendway's Custom Color program allows the customer to specify their own color or stain on many of Trendway's products. See www.trendealer.com for product availability, individual product guidelines and lead times. Set up fees and lead times are product specific and will vary.

To request a Custom Color or Stain:

- Complete a Custom Color Request form (available on www.trendealer.com).
- Send request form along with two 2"x3" samples to Trendway Customer Care Color Coordinator.
- After the receipt of the request, Trendway will provide customer with one color sample.
- If approved, Dealer or customer completes custom color form, providing the custom match color number on the back of the sample, signs, and returns by fax or mail to Custom Color Coordinator.
- Samples will be matched under cool white florescent lighting. All orders processed under the Custom Color program will be manufactured within commercially acceptable tolerances.
- If applicable, dealer will be sent an invoice for \$250 color matching fee per customer, per color. See Custom Color Request form for details.

#### **12. Special Product**

When Trendway purchases special surface materials (i.e., fabrics and laminates) at the request of the customer, the customer takes full responsibility for the performance and quality of the surface material.

#### 13. Delays

Trendway shall not be liable for loss or damage due to delay in manufacturing or delivery resulting from any cause beyond Trendway's reasonable control, including, but not limited to, compliance with any regulations, orders, or instructions of any Federal, State, or Municipal Government, or any department or agency thereof, acts of God, acts or omissions of Buver, acts of civil or military authority. fires, strikes, factory shutdowns or alterations, embargoes, war, riot, delays in transportation or inability due to causes beyond Trendway's reasonable control to obtain necessary labor, manufacturing facilities, or material from Trendway's usual sources. In no event shall Trendway be liable for special or consequential damages for any delay for any cause.

#### 14. Postponement of Delivery

If unforeseen circumstances occur, Trendway Corporation may postpone delivery of ordered products. Customer will be notified when such postponement occurs.

#### 15. Storage

When shipment is delayed by the Buyer, Trendway reserves the right to place the goods in storage at customer's risk and cost. Trendway charges 1/4 of 1% of list price per week to cover storage. All terms and conditions of the sale, including but not limited to invoicing and payment, will continue as Buyer-specified destination; except that title remains with Trendway and that Trendway reserves the right to modify payment terms to assure recovery of any additional cost incurred.

#### 16. Transportation

All orders shipped to any destination, within the contiguous United States, will be F.O.B. origin, freight prepaid, and risk of loss or damage shall pass to Buyer upon delivery to carrier. Trendway will determine the method and agency of transportation to be used.

Exceptions to standard prepaid freight are as follows:

- Customer directed expedites (Air Freight, Team Hauls) will be prepaid by Trendway and Customer will be billed the difference between standard and expedited freight.
- Truckload deliveries that are requested to deliver on weekends, Holidays or after 12:00 noon EST on Friday's will have an additional charge of \$450 per truck.
- Excessive unloading (in excess of 2 hours) will be billed at \$50 per hour after the initial 4 hour unloading period.
- LTL shipments normally deliver

between 8:00 am and 5:00 pm, Monday through Friday. A specific delivery time on your assigned delivery date can be requested for an additional charge of \$150. This charge does not apply to full-truckload shipments. Requests for specific dates/times falling outside standard delivery timeframe for the carrier serving your area constitute Expedites (see Customer-Directed Expedites, above). Expedite charges do apply to full-truckload shipments.

- Lift gate service will have an additional charge of \$85 for an LTL carrier. For lift gate service on a truckload, contact Customer Care.
- Inside delivery service starts at \$50. Call Customer Care for quote.
- Reconsignment cost after shipment, starts at \$50. Call Customer Care for quote.
- Special equipment requirements call for a quote.

In the event that special F.O.B. Destination terms are agreed to by Trendway or delivery is made on Trendway-owned or -leased equipment, customer or authorized representative is responsible for noting any freight damage or shortage on the freight bill of lading at time of delivery and must notify Trendway within five (5) days of delivery day of any such damage or shortage. Assistance in a concealed damage claim on an F.O.B. Destination shipment will be provided by Trendway only if the product has been immediately unpacked and both the carrier and Trendway have been promptly notified of resultant damage so the proper inspection can be made.

#### Shipping Note:

Trendway strives to minimize packaging to help the environment and to make installations faster and cleaner.

Trendway ships products in using various packaging methods based upon the product type and shipping method (full truck vs. LTL), all of which are designed to provide protection for the product while minimizing packaging materials.

Trendway test packaging designs to ensure their effectiveness.

#### 17. Product Ownership

Title and risk of loss to all goods sold shall pass to Buyer upon Trendway's

delivery to Buyer or to a carrier at shipping point. Trendway, however, retains the Purchase Money Security Interest in all goods shipped and the right to perfect same.

#### 18. Damaged Materials

Trendway Corporation is not responsible for shipped products when the common carrier is in receipt of the material. Trendway expects all customers to thoroughly inspect orders on receipt regardless of point of delivery. Clear receipt should not be given on the material until it has been checked for damage in transit. All claims for noted damaged material must be made by the customer to Trendway Customer Care.

Concealed damage or damage not noted at time of delivery shall be made by the customer to the common carrier within 5 days after receipt. Trendway assumes no liability for such damage.

#### 19. Shortage on Order

Shortage on ordered products must be reported to Trendway Corporation within five (5) days of product delivery and must be noted on bill of lading at time of delivery.

#### 20. Product Usage and Compliance

Buyer assumes full responsibility for the application of Trendway's product to Buyer's use, and compliance with Trendway installation and maintenance instructions and reasonable load restrictions. Compliance to local code restrictions regarding fire, electrical, and building codes are the responsibility of the customer or his authorized agent.

#### 21. Post-Delivery Assistance

Installation and servicing of Trendway products are normally handled directly by Trendway-authorized dealers. When this is not possible, assistance is available by calling Trendway's Customer Care Department, Holland, Michigan.

#### 22. Returned Goods

As a basic policy, Trendway does not accept returned material, because most items are manufactured per order and are not in stock at the factory. If material is authorized for return because of Trendway error, shipment may be made freight collect. Any other goods for which Trendway does authorize a return will be sent prepaid and a restocking charge of 35% will apply. **To receive authorization to return goods, please contact Trendway's Customer Care Department.** 

#### All Returned Materials Authorizations expire thirty (30) days from date of issue. Any product returned after 30 days will be refused and returned to sender collect.

Electrical components, nonstandard items, and fabric-covered goods may

not be returned. Replacement products will be billed to you with credit being issued upon return of the product in good condition. All goods returned must be in the original Trendway packing cartons. Goods will be inspected for damage upon return. No credit will be issued for goods which are damaged. **As a general statement of policy, return authorization will not be issued for items unless they are Trendway stock items.** 

#### 23. Intrinsic Key-Alike Option

The Intrinsic Key-Alike option is available on all Intrinsic filing units for no additional upcharge. When the Key-Alike option is chosen, the list price of the purchased Intrinsic filing unit is reduced by the same amount that is charged when ordering the Intrinsic Core/Key Set (ZFLCK) needed for that unit.

The unit is assembled with a "disposable" core in place of the lock core to temporarily secure the drawers/doors for transit. In order for Key-Alike Intrinsic units to lock, the "disposable" core must be field replaced with an Intrinsic Core/Key Set (ZFLCK) which is ordered separately.

Intrinsic Core/Key Set orders should be placed with the Intrinsic filing order to ensure being installed at the time of product installation. The Core/Key Set (ZFLCK) can be ordered separately or by using the key-alike order form which can also be used as a worksheet to help combine and tag Core/Key Sets.

#### 24. Special Marking or Tagging

Special tagging is available on all orders free of charge. Trendway suggests this option to simplify the staging and installation of product. **Tag designations must be specified at the time an order is placed.** 

#### 25. Trendway Field Technical and Installation Support:

On-site field measurement and installation support is available as a service. The fees are listed below: Field Installation Assistance: 2 Day On-Site, \$1,200

Field Installation Assistance: 3 Days On-Site, \$1,800

Field Installation Assistance: 4 Days On-site, \$2,400

Field Installation Assistance: 5 Days On-Site, \$3,000

Days include 1/2 day travel to and 1/2 day travel from location. These fees are based on a minimum 14 business days advanced notification and booking. Service requests booked less than 14 business days in advance may be subject to additional fees due to added travel cost. For more information or to place a request, contact Trendway Customer Care at 1-616-399-3900.

Find the most current terms and conditions on www.Trendway.com, in the Price list section.

Statement Overview & of Line Order Information

Surface Materials

Filing & Storage

Policies ndex

## Limited Lifetime Warrantv

Trendway Corporation warrants to the original purchaser that the products described in its price lists, sold after August 1, 2004 will be free from defects in materials and workmanship commencing with the date of initial burchase and continuing for as long as the original owner uses these products. This warranty provides limits on the following products:				
	Systems	Architectural Product	Seating	Т
10 Year	•Electrical Components •Height-Adjustable Table Frame		Pneumatic Cylinder     Mechanisms	
5 Year	<ul> <li>Drawer Slides</li> <li>Systems Textiles</li> <li>Finishes</li> <li>Electronic Ballasts</li> <li>Height-Adjustable Table Mechanical Components</li> </ul>	•System Textiles •Finishes		
3 Year	•Veneer •Magnetic Ballasts		•Trim •Foam •Upholstery •Arm Pads	
2 Year	<ul> <li>Surface Trend Fabrics</li> <li>Height-Adjustable Table Electrical Components</li> </ul>	•Surface Trend Fabrics		
1 Year	•Non-Standard Product •Personal Task Lighting	•Non-Standard Product	•Non-Standard Product •Rexxi Chair	
Not Covered	•Light Bulbs •Customer's Own Material	•Customer's Own Material	•Customer's Own Material	

 Damage caused by improper treatment of the product including exposure to unusual environmental conditions (extreme climates, acids, and moisture)

This comprehensive warranty applies to all products installed or reconfigured by a Trendway authorized installer. Trendway will repair, or at its option, replace defective merchandise, free of charge, which, when used normally and pursuant to Trendway's published instructions, and applicable planning guide information, prove to be defective within the period stated. This remedy is expressly agreed to be exclusive as a condition of sale. No person is authorized to assume for Trendway any warranty liability, except as expressly set forth in this paragraph, or set forth in writing by an authorized officer of the company at its headquarters in Holland, Michigan.

Any and all labor charge backs must be pre-approved by Trendway's Customer Care Manager in writing. Trendway will reimburse authorized Trendway dealers and service centers for approved warranty labor during the first year of use.

This warranty does not apply to damage resulting from accident, alteration, transport, or misuse, as well as damage from normal wear and tear such as dents, nicks, scratches, fading and improper maintenance. Trendway employs quality measures to ensure color consistency in our products. However, due to the effects of light and other environmental factors, no guarantee can be made for an exact match to product in an existing installation.

Natural variations occurring in materials such as wood and leather are not considered defects, and Trendway does not warrant the matching of colors, grains, textures or colorfastness of these materials.

Trendway provides a three-year warranty on veneer products for quality and craftsmanship. Due to the natural properties of wood, the following are not covered under this warranty:

- Changes in wood color resulting from exposure to light or aging
- Natural color variation between wood veneer and solid wood pieces, or resulting from veneer lay-up
- Natural variation in wood grain or the presence of character marks
- Normal wear and tear
- Exact match to swatch materials

Trendway makes no warranty to purchasers who acquire products for personal, family, or household purposes, or to purchasers acquiring the product other than directly from Trendway Corporation, its authorized dealers, or others who are specifically authorized by Trendway to sell such products. Trendway's liability with respect to its products shall not exceed that expressly set forth above irrespective of the theory upon which a claim might be based, including negligence. Under no circumstances shall Trendway be liable for incidental or consequential damages. Original product label must be attached to the product in question.

The warranty period is not interrupted or prolonged by the performance of a service under the terms of the warranty. There are no other warranties except as expressly set forth above, either express or implied, including any warranty of design, merchantability or fitness for any purpose.

This warranty supersedes all previously printed Trendway warranties.

Trendway Corporation 13467 Quincy St., Holland MI 49422-9016 www.trendway.com 09.12

Catalog Number	Description	Page	Catalog Number	Description	Page
BCAS30	Bookcase Shelves		PSDD230	Two-High Double-Door Storage Cabinet	33
BCBS36	Bookcase Shelves		PSDD236	Two-High Double-Door Storage Cabinet	33
BCCS42	Bookcase Shelves		PSDD242	Two-High Double-Door Storage Cabinet	33
CRK	Core Installation / Removal Key	13	PSDD330	Three-High Double-Door Storage Cabinet	33
FSTK	Freestanding Traverse Kit		PSDD336	Three-High Double-Door Storage Cabinet	33
HPPT	Pencil Tray		PSDD342	Three-High Double-Door Storage Cabinet	33
LFDE	Lateral File Divider		PSDD430	Four-High Double-Door Storage Cabinet	33
MPCTK	Mobile Pedestal Cushion		PSDD436	Four-High Double-Door Storage Cabinet	33
MPCTK1915	Mobile Pedestal Cushion		PSDD442	Four-High Double-Door Storage Cabinet	33
MPCTK2815	Mobile Pedestal Cushion	40	PSDD530	Five-High Double-Door Storage Cabinet	34
PCD12	Pedestal Divider/Conversion Kit	40	PSDD536	Five-High Double-Door Storage Cabinet	34
PCD6	Pedestal Divider/Conversion Kit	40	PSDD552	Five-High Double-Door Storage Cabinet	34
PCBLL341824	Pack Cubby Lockers - Left Hand	22	PSDD630	Six-High Double-Door Storage Cabinet	34
PCBLL661824	Pack Cubby Lockers - Left Hand	22	PSDD636	Six-High Double-Door Storage Cabinet	34
PCBLR341824	Pack Cubby Lockers - Right Hand	22	PSDD642	Six-High Double-Door Storage Cabinet	34
PCBLR341824	Pack Cubby Lockers - Right Hand	22	PSDDTOP36	Double-Door Cabinet Top	35
PDLR51812	Pack Double Lockers - Left Hand	21	PSDDWS236	Double-Door Storage Cabinet - WS Supporting	33
PDLR51818	Pack Double Lockers - Left Hand	21	PSHP18612	Hanging Pedestals	38
PDLR51812	Pack Double Lockers - Right Hand	21	PSHP22612	Hanging Pedestals	38
PDLR51818	Pack Double Lockers - Right Hand	21	PSLAT230	Two-High Lateral File	23
PLCAK	Core / Key Sets	13	PSLAT230W	Two-High Lateral File with Counterbalance	23
PLFT1830E	Lateral File Top - HPL		PSLAT236	Two-High Lateral File	23
PLFT1836E	Lateral File Top - HPL		PSLAT236W	Two-High Lateral File with Counterbalance	23
PLFT1842E	Lateral File Top - HPL		PSLAT23CW	Lateral File Counterbalance Weights	30
PLFT1860E	Lateral File Top - HPL		PSLAT242	Two-High Lateral File	23
PLFT1866E	Lateral File Top - HPL		PSLAT242W	Two-High Lateral File with Counterbalance	
PLFT1872E	Lateral File Top - HPL		PSLAT330	Three-High Lateral File	
PLFT1878E	Lateral File Top - HPL		PSLAT330W	Three-High Lateral File with Counterbalance	
PLFT1884E	Lateral File Top - HPL		PSLAT336	Three-High Lateral File	
PLFT3630E	Lateral File Top - HPL		PSLAT336W	Three-High Lateral File with Counterbalance	
PLFT3636E	Lateral File Top - HPL		PSLAT342	Three-High Lateral File	
PLFT3642E	Lateral File Top - HPL		PSLAT342W	Three-High Lateral File with Counterbalance	
PLFT3660E	Lateral File Top - HPL		PSLAT430	Four-High Lateral File	
PLFT3666E	Lateral File Top - HPL		PSLAT430W	Four-High Lateral File with Counterbalance	
PLFT3672E	Lateral File Top - HPL		PSLAT436	Four-High Lateral File	
PLFT3678E	Lateral File Top - HPL		PSLAT436W	Four-High Lateral File with Counterbalance	
PLFT3684E	Lateral File Top - HPL		PSLAT442	Four-High Lateral File	
PLKS	Pack Lock Keys		PSLAT442W	Four-High Lateral File with Counterbalance	
PQLL51824	Pack Quad Lockers - Left Hand		PSLAT45CW	Lateral File Counterbalance Weights	
PQLR51824	Pack Quad Lockers - Right Hand		PSLAT530	Five-High Lateral File	
PSBC230	Bookcases		PSLAT530W	Five-High Lateral File with Counterbalance	
PSBC236	Bookcases		PSLAT536	Five-High Lateral File	
PSBC242	Bookcases		PSLAT536W	Five-High Lateral File with Counterbalance	
PSBC330	Bookcases		PSLAT542	Five-High Lateral File	
PSBC336	Bookcases		PSLAT542W	Five-High Lateral File with Counterbalance	
PSBC342	Bookcases		PSLAT630	Six-High Lateral File	
PSBC430	Bookcases		PSLAT630W	Six-High Lateral File with Counterbalance	
PSBC436	Bookcases		PSLAT636	Six-High Lateral File	
PSBC442	Bookcases		PSLAT636W	Six-High Lateral File with Counterbalance	
PSBC530	Bookcases		PSLAT642	Six-High Lateral File	
PSBC536	Bookcases		PSLAT642W	Six-High Lateral File with Counterbalance	
PSBC542	Bookcases		PSLATD530	Five-Drawer Lateral File	
PSBC630	Bookcases		PSLATD530W	Five-Drawer Lateral File with Counterbalance	
PSBC636	Bookcases		PSLATD536	Five-Drawer Lateral File	
	DUUNUA3C3				
DCBCCGAO	Bookcasee	/11		Five Drawer Lateral File with Counterbalance	25
PSBC642 PSBC7036	Bookcases		PSLATD536W	Five-Drawer Lateral File with Counterbalance	
PSBC642 PSBC7036 PSBCM232	Bookcases Bookcases Mobile Bookcase	41	PSLATD536W PSLATD542 PSLATD542W	Five-Drawer Lateral File with Counterbalance Five-Drawer Lateral File Five-Drawer Lateral File with Counterbalance	25

Catalog Number	Description Pa	ge	Catalog Number
PSLATS2230	Two-High Lateral File w/Open Shelves	26	PSLATSC2336
PSLATS2230W	Two-High Lateral File w/Open Shelves		PSLATSC2336
	w/counterbalance2	<u>2</u> 6	
PSLATS2236	Two-High Lateral File w/Open Shelves	26	PSLATSC2342
PSLATS2236W	Two-High Lateral File w/Open Shelves		PSLATSC2342
	w/counterbalance	26	
PSLATS2242	Two-High Lateral File w/Open Shelves	26	PSLATSC3230
PSLATS2242W	Two-High Lateral File w/Open Shelves		PSLATSC3230
	w/counterbalance	26	
PSLATS2330	Two-High Lateral File w/Open Shelves	26	PSLATSC3236
PSLATS2330W	Two-High Lateral File w/Open Shelves		PSLATSC3236
	w/counterbalance	26	
PSLATS2336	Two-High Lateral File w/Open Shelves	26	PSLATSC3242
PSLATS2336W	Two-High Lateral File w/Open Shelves		PSLATSC3242
	w/counterbalance	26	
PSLATS2342	Two-High Lateral File w/Open Shelves	26	PSLATSC3330
PSLATS2342W	Two-High Lateral File w/Open Shelves		PSLATSC3330
	w/counterbalance	26	
PSLATS3230	Three-High Lateral File w/Open Shelves		PSLATSC3336
PSLATS3230W	Three-High Lateral File w/Open Shelves		PSLATSC3336
	w/counterbalance	26	
PSLATS3236	Three-High Lateral File w/Open Shelves		PSLATSC3342
PSLATS3236W	Three-High Lateral File w/Open Shelves		PSLATSC3342
	w/counterbalance	26	
PSLATS3242	Three-High Lateral File w/Open Shelves		PSLATSC4230
PSLATS3242W	Three-High Lateral File w/Open Shelves	_0	PSLATSC4230
	w/counterbalance	26	1 02 1100 1200
PSLATS3330	Three-High Lateral File w/Open Shelves		PSLATSC4236
PSLATS3330W	Three-High Lateral File w/Open Shelves	_0	PSLATSC4236
	w/counterbalance	26	
PSLATS3336	Three-High Lateral File w/Open Shelves		PSLATSC4242
PSLATS3336W	Three-High Lateral File w/Open Shelves		PSLATSC4242
	w/counterbalance	26	
PSLATS3342	Three-High Lateral File w/Open Shelves		PSLATTOP30
PSLATS3342W	Three-High Lateral File w/Open Shelves		PSLATTOP36
	w/counterbalance	26	PSLATTOP42
PSLATS4230	Four-High Lateral File w/Open Shelves		PSLATWS230
PSLATS4230W	Four-High Lateral File w/Open Shelves		PSLATWS236
	w/counterbalance	27	PSLATWS242
PSLATS4236	Four-High Lateral File w/Open Shelves		PSLL41812
PSLATS4236W	Four-High Lateral File w/Open Shelves		PSLL42412
	w/counterbalance	27	PSLL51812
PSLATS4242	Four-High Lateral File w/Open Shelves		PSLL52412
PSLATS4242W	Four-High Lateral File w/Open Shelves		PSLL41818
	w/counterbalance	27	PSLL42418
PSLATSC2230	Two-High Lat. File w/Storage Cabinet		PSLL51818
PSLATSC2230W	Two-High Lat. File w/Storage Cabinet		PSLL52418
	w/counterbalance	28	PSLR41812
PSLATSC2236	Two-High Lat. File w/Storage Cabinet		PSLR42412
PSLATSC2236W	Two-High Lat. File w/Storage Cabinet		PSLR51812
	w/counterbalance	28	PSLR52412
PSLATSC2242	Two-High Lat. File w/Storage Cabinet		PSLR41818
PSLATSC2242W	Two-High Lat. File w/Storage Cabinet		PSLR42418
	w/counterbalance	28	PSLR51818
PSLATSC2330	Two-High Lat. File w/Storage Cabinet		PSLR52418
PSLATSC2330W	Two-High Lat. File w/Storage Cabinet		PSMP1212
. 02 . 00200000	w/counterbalance	28	PSMP181212
Newsenstern 2021			

Catalog Number	Description	Page	Overview & Order Information
PSLATSC2336	Two-High Lat. File w/Storage Cabinet	28	Inter
PSLATSC2336W	Two-High Lat. File w/Storage Cabinet	00	Overview & ler Informat
	w/counterbalance		at œ
PSLATSC2342	Two-High Lat. File w/Storage Cabinet	28	ğ
PSLATSC2342W	Two-High Lat. File w/Storage Cabinet w/counterbalance	28	
PSLATSC3230	Three-High Lat. File w/Storage Cabinet		st
PSLATSC3230W	Three-High Lat. File w/Storage Cabinet	20	Statement of Line
	w/counterbalance	28	ine
PSLATSC3236	Three-High Lat. File w/Storage Cabinet	28	Ť
PSLATSC3236W	Three-High Lat. File w/Storage Cabinet		
	w/counterbalance	28	
PSLATSC3242	Three-High Lat. File w/Storage Cabinet	28	Ma
PSLATSC3242W	Three-High Lat. File w/Storage Cabinet		Surface Materials
	w/counterbalance	28	rial
PSLATSC3330	Three-High Lat. File w/Storage Cabinet	28	N W
PSLATSC3330W	Three-High Lat. File w/Storage Cabinet		
	w/counterbalance	28	
PSLATSC3336	Three-High Lat. File w/Storage Cabinet	28	ΩП
PSLATSC3336W	Three-High Lat. File w/Storage Cabinet		të li
	w/counterbalance	28	ag
PSLATSC3342	Three-High Lat. File w/Storage Cabinet	28	0 Xo
PSLATSC3342W	Three-High Lat. File w/Storage Cabinet		
	w/counterbalance	28	-
PSLATSC4230	Four-High Lat. File w/Storage Cabinet	29	ert
PSLATSC4230W	Four-High Lat. File w/Storage Cabinet		ns, &
	w/counterbalance	29	nd
PSLATSC4236	Four-High Lat. File w/Storage Cabinet	29	olic ex
PSLATSC4236W	Four-High Lat. File w/Storage Cabinet		cies
	w/counterbalance	29	0,
PSLATSC4242	Four-High Lat. File w/Storage Cabinet	29	
PSLATSC4242W	Four-High Lat. File w/Storage Cabinet		
	w/counterbalance		
PSLATTOP30	Two-High Painted Metal Lat. File Top		
PSLATTOP36	Two-High Painted Metal Lat. File Top		
PSLATTOP42	Two-High Painted Metal Lat. File Top		
PSLATWS230	Two-Hight Lateral File - Work Surface Supporting		
PSLATWS236	Two-Hight Lateral File - Work Surface Supporting		
PSLATWS242	Two-Hight Lateral File - Work Surface Supporting		
PSLL41812	Pack Single Lockers - Left Hand		
PSLL42412	Pack Single Lockers - Left Hand		
PSLL51812	Pack Single Lockers - Left Hand		
PSLL52412	Pack Single Lockers - Left Hand		
PSLL41818	Pack Single Lockers - Left Hand		
PSLL42418	Pack Single Lockers - Left Hand		
PSLL51818	Pack Single Lockers - Left Hand		
PSLL52418	Pack Single Lockers - Left Hand		
PSLR41812	Pack Single Lockers - Right Hand		
PSLR42412	Pack Single Lockers - Right Hand		
PSLR51812	Pack Single Lockers - Right Hand		
PSLR52412	Pack Single Lockers - Right Hand		
PSLR41818	Pack Single Lockers - Right Hand		
PSLR42418	Pack Single Lockers - Right Hand		
PSLR51818	Pack Single Lockers - Right Hand		
PSLR52418	Pack Single Lockers - Right Hand Mobile Pedestals		
PSMP1212	Mobile Pedestals	39	

Catalog

# Statement Overview & of Line Order Information

Surface Materials

Filing & Storage

Catalog		_	Catalog
Number	Description	Page	Number
PSMP183612	Mobile Pedestals w/pencil Drawer		PSTBL661212
PSMP18612	3/4 Mobile Pedestal		PSTBL666612
PSMP186612	Mobile Pedestals		PSTBR521212
PSMP213612	Mobile Pedestals w/pencil Drawer		PSTBR526612
PSMP271212	Mobile Pedestals		PSTBR661212
PSMP273612	Mobile Pedestals w/pencil Drawer		PSTBR666612
PSMP27612	3/4 Mobile Pedestal		PSTBWL501212
PSMP276612	Mobile Pedestals		PSTBWL506612
PSMP612	3/4 Mobile Pedestal		PSTBWL521212
PSMP6612	Mobile Pedestals		PSTBWL526612
PSMSTWL441212	Mobile Wardrobe Tower - Left Hand	16	PSTBWL581212
PSMSTWL561212	Mobile Wardrobe Tower - Left Hand	16	PSTBWL586612
PSMSTWL566612	Mobile Wardrobe Tower - Left Hand	16	PSTBWL661212
PSMSTWR441212	Mobile Wardrobe Tower - Right Hand	16	PSTBWL666612
PSMSTWR561212	Mobile Wardrobe Tower - Right Hand	16	PSTBWR501212
PSMSTWR566612	Mobile Wardrobe Tower - Right Hand	16	PSTBWR506612
PSP1212	Work Surface Supporting Pedestal		PSTBWR521212
PSP6612	Work Surface Supporting Pedestal		PSTBWR526612
PSPFSTD191212	Freestanding Pedestals		PSTBWR581212
PSPFSTD196612	Freestanding Pedestals		PSTBWR586612
PSPFSTD221212	Freestanding Pedestals		PSTBWR661212
PSPESTD226612	Freestanding Pedestals		PSTBWR666612
PSPESTD281212	Freestanding Pedestals		PSTL521212
PSPFSTD286612	Freestanding Pedestals		PSTL526612
PSPLF301212	Floor-Supported File Center		PSTL661212
PSPLF301266	Floor-Supported File Center		PSTL666612
PSPLF306612	Floor-Supported File Center		PSTR521212
PSSTWL401212	Storage Tower - Left Hand		PSTR526612
PSSTWL406612	Storage Tower - Left Hand		PSTR661212
PSSTWL400012 PSSTWL501212	Storage Tower - Left Hand		PSTR666612
	Storage Tower - Left Hand		PSWR536
PSSTWL506612	Storage Tower - Left Hand		PSWR636
PSSTWL500012 PSSTWL521212	Storage Tower - Left Hand		SFDIV
	0		
PSSTWL52121212 PSSTWL526612	Storage Tower - Left Hand		SS30E2 SS36E2
	Storage Tower - Left Hand		
PSSTWL581212	Storage Tower - Left Hand		SS42E2
	Storage Tower - Left Hand		WRB36E
PSSTWL586612	Storage Tower - Left Hand		ZFPLFT1830
PSSTWL661212	Storage Tower - Left Hand		ZFPLFT1836
	Storage Tower - Left Hand		ZFPLFT1842
PSSTWL666612	Storage Tower - Left Hand		ZFPLFT1860
PSSTWR401212	Storage Tower - Right Hand		ZFPLFT1866
PSSTWR406612	Storage Tower - Right Hand		ZFPLFT1872
PSSTWR501212	Storage Tower - Right Hand		ZFPLFT1878
	Storage Tower - Right Hand		ZFPLFT1884
PSSTWR506612	Storage Tower - Right Hand		ZFPLFT3630
PSSTWR521212	Storage Tower - Right Hand		ZFPLFT3636
	Storage Tower - Right Hand		ZFPLFT3642
PSSTWR526612	Storage Tower - Right Hand		ZFPLFT3660
PSSTWR581212	Storage Tower - Right Hand		ZFPLFT3666
PSSTWR58121212	Storage Tower - Right Hand		ZFPLFT3672
PSSTWR586612	Storage Tower - Right Hand		ZFPLFT3678
PSSTWR661212	Storage Tower - Right Hand		ZFPLFT3684
PSSTWR66121212	Storage Tower - Right Hand		ZLHA
PSSTWR666612	Storage Tower - Right Hand		
PSTBL521212	Pedestal Tower with Bookcase - Left Hand		
PSTBL526612	Pedestal Tower with Bookcase - Left Hand	18	
0	P   1-800-8	393-8115	F   1-800-893-

#### Description

Catalog

#### Page

Description	Page
Pedestal Tower with Bookcase - Left Hand	
Pedestal Tower with Bookcase - Left Hand	
Pedestal Tower with Bookcase -Right Hand	
Pedestal Tower with Bookcase -Right Hand	
Pedestal Tower with Bookcase -Right Hand	
Pedestal Tower with Bookcase -Right Hand	
Bookcase Wardrobe Tower & Filing - Left Han	
Bookcase Wardrobe Tower & Filing - Left Han	
Bookcase Wardrobe Tower & Filing - Left Han	
Bookcase Wardrobe Tower & Filing - Left Han	
Bookcase Wardrobe Tower & Filing - Left Han	
Bookcase Wardrobe Tower & Filing - Left Han	
Bookcase Wardrobe Tower & Filing - Left Han	
Bookcase Wardrobe Tower & Filing - Left Han	
Bookcase Wardrobe Tower & Filing - Right Ha	
Bookcase Wardrobe Tower & Filing - Right Ha	
Bookcase Wardrobe Tower & Filing - Right Ha	
Bookcase Wardrobe Tower & Filing - Right Ha	
Bookcase Wardrobe Tower & Filing - Right Ha	
Bookcase Wardrobe Tower & Filing - Right Ha	
Bookcase Wardrobe Tower & Filing - Right Ha	
Bookcase Wardrobe Tower & Filing - Right Ha	
Single Tower - Left Hand	
Single Tower - Right Hand	
Single Tower - Right Hand	
Single Tower - Right Hand	
Single Tower - Right Hand	
Five-High Double-Door Wardrobe Cabinet	
Six-High Double-Door Wardrobe Cabinet	
Shelf/File Dividers	
Storage Shelves	
Storage Shelves	
Storage Shelves	
Wardrobe Bars	
Lateral File Top - Thermofused Laminate	
Lateral File Top - Thermofused Laminate	
Lateral File Top - Thermofused Laminate	
Lateral File Top - Thermofused Laminate	
Lateral File Top - Thermofused Laminate	
Lateral File Top - Thermofused Laminate	
Lateral File Top - Thermofused Laminate	
Lateral File Top - Thermofused Laminate	
Lateral File Top - Thermofused Laminate	
Lateral File Top - Thermofused Laminate	
Lateral File Top - Thermofused Laminate	
Lateral File Top - Thermofused Laminate	
Lateral File Top - Thermofused Laminate	
Lateral File Top - Thermofused Laminate	
Lateral File Top - Thermofused Laminate	
Lateral File Top - Thermofused Laminate	
Pack Label Holders	